

Appendix 2C (1)

Kent County Council

Proposed Admissions Arrangements for Academic Year 2020/21

Community and Voluntary Controlled Primary, Infant, Junior Schools in Kent

Produced by: Admissions and Transport

Contact Details

Admissions and Transport Office Room 2.24 Sessions House County Hall Maidstone Kent, ME14 1XQ

Tel: 03000 412121

E-mail: primaryadmissions@kent.gov.uk

Introduction / Background

Each year, Kent County Council is required to determine its admissions arrangements. They must include:

- The over-subscription criteria / arrangements for entry to those schools for whom Kent County Council is the admission authority (Community and Voluntary Controlled schools).
- The Published Admission Number (PAN) for those schools
- Relevant Consultation areas

At the time of going to consultation, arrangements for the schools listed at the back of this paper identifying the Published Admissions Numbers are those schools for which Kent County Council was the admissions authority. Some schools will have been in the process of becoming academies. Where this was the case arrangements determined through Kent's consultation will transfer to the academy and if it then chooses to amend admissions arrangements in the future it will be through its own consultation on changes for future admissions years.

Proposed Oversubscription Criteria for Community and Voluntary Controlled Infant Junior and Primary Schools (except Dartford Bridge Community Primary School, Eastchurch CE Primary School, St Peters CE Primary School, Tunbury Primary School and Whitfield Aspen Primary School)

The over-subscription criteria for all Community and Voluntary Controlled Infant, Junior and Primary schools are as follows.

Before the application of oversubscription criteria, children with an Education, Health and Care Plan which names the school will be admitted. As a result of this, the published admissions number will be reduced accordingly.

If the number of preferences for the school is more than the number of spaces available, places will be allocated in the following priority order:

- Children in Local Authority Care or Previously in Local Authority Care a 'looked after child' or a child who was previously looked after but immediately after being looked after became subject to an adoption, child arrangements, or special guardianship order. A looked after child is a child who is (a) in the care of a local authority, or (b) being provided with accommodation by a local authority in the exercise of their social services functions (see the definition in Section 22(1) of the Children Act 1989).
- Attendance at a linked school where admission links have been established between the infant and junior school concerned, children attending the infant school are given priority for admission to the junior school.
- **Current Family Association** a brother or sister in the same school at the time of entry where the family continue to live at the same address as when the sibling was admitted or if they have moved live within 2 miles of the school, or have moved to a property that is nearer to the school than the previous property as defined by the 'Nearness' criterion' (below).

Linked infant and junior schools are considered to be the same school for this criterion. If sibling priority is lost (as above), it will not be reinstated when a child transfers from an infant school to the linked junior school.

Where a child is transferring from Year 2 and would not be attending the infant school from the start of the next academic year, but applied for the linked junior school, the sibling link would not be broken for a child applying for the infant school.

In this context brother or sister means children who live as brother and sister in the same house, including natural brothers or sisters, adopted siblings, stepbrothers or sisters, foster brothers or sisters.

Health and Special Access Reasons – Medical, health, social and special
access reasons will be applied in accordance with the school's legal
obligations, in particular those under the Equality Act 2010. Priority will be

given to those children whose mental or physical impairment means they have a demonstrable and significant need to attend a particular school. Equally this priority will apply to children whose parents'/guardians' physical or mental health or social needs mean that they have a demonstrable and significant need to attend a particular school. Such claims will need to be supported by written evidence from a suitably qualified medical or other practitioner who can demonstrate a special connection between these needs and the particular school.

• Nearness of children's homes to school - we use the distance between the child's permanent home address and the school, measured in a straight line using the National Land and Property Gazetteer (NLPG) address point. Distances are measured from a point defined as within the child's home to a point defined as within the school as specified by NLPG. The same address point on the school site is used for everybody. When we apply the distance criterion for an oversubscribed Community or Voluntary Controlled school, these straight-line measurements are used to determine how close each applicant's address is to the school.

Where new build housing development requires a new school or the significant enlargement of an existing school the 'Nearness' criterion will allow for a catchment area (defined by a map) to be created for the relevant school. This will be included in the Statutory Public Notice and admissions determination and will be valid for a period not exceeding three rounds of admissions.

In the event of any of the above criteria being oversubscribed, priority will be given based on distance as described above with those closest being given higher priority. In the unlikely event that two or more children in all other ways have equal eligibility for the last available place at the school, the names will be issued a number and drawn randomly to decide which child should be given the place.

If siblings from multiple births (twins, triplets, etc) apply for a school and the school would reach its Published Admission Number (PAN) after admitting one or more, but before admitting all of those siblings, the LA will offer a place to each of the siblings, even if doing so takes the school above its PAN. If the admissions are to Year R, and so result in a breach of infant class size legislation, the additional pupil(s) will be treated as "excepted" for the time they are in an infant class or until the numbers fall back to the current infant class size limit, as defined in the School Admissions Code.

Waiting list will be held for at least the first term of the academic year in oversubscription criteria order.

Where an offer has been made, the school will provide for the admission of all children in the September following their fourth birthday. Parents can choose to defer the date their child is admitted to the school until later in the school year, but not beyond the start of the term after their child reaches compulsory school age and not beyond the beginning of the final term of the school year. Where parents wish, children may attend part-time until later in the school year, but not beyond the start of the term after their child reaches compulsory school age.

Requests for admission to Reception outside of the normal age group should be made to the Headteacher of each preferred school as early as possible in the admissions round associated with that child's date of birth. This will allow the school and admissions authority sufficient time to make a decision before the closing date. Parents are not expected to provide evidence to support their request to defer their application, however where provided it must be specific to the child in question. This might include medical or Educational Psychologist reports. There is no legal requirement for this medical or educational evidence to be secured from an appropriate professional, however, failure to provide this may impede a school's ability to agree to deferral. Parents are required to complete an application for the normal point of entry at the same time, in case their request is declined. This application can be cancelled if the school agrees to accept a deferred application for entry into Year R the following year. Deferred applications must be made via paper Reception Common Application Form (RCAF) to the LA, with written confirmation from each named school attached. Deferred applications will be processed in the same way as all applications for the cohort in the following admissions round and offers will be made in accordance with each school's oversubscription criteria. Further advice is available at www.kent.gov.uk/primarvadmissions

Proposed Oversubscription Criteria for Dartford Bridge Community Primary School

Before the application of oversubscription criteria, children with an Education, Health and Care Plan which names the school will be admitted. As a result of this, the published admissions number will be reduced accordingly.

If the number of preferences for the school is more than the number of spaces available, places will be allocated in the following priority order:

- Children in Local Authority Care or Previously in Local Authority Care a
 'looked after child' or a child who was previously looked after but immediately
 after being looked after became subject to an adoption, child arrangements, or
 special guardianship order. A looked after child is a child who is (a) in the care of
 a local authority, or (b) being provided with accommodation by a local authority in
 the exercise of their social services functions (see the definition in Section 22(1)
 of the Children Act 1989).
- **Current Family Association** a brother or sister in the same school at the time of entry where the family continue to live at the same address as when the sibling was admitted or if they have moved live within 2 miles of the school, or have moved to a property that is nearer to the school than the previous property as defined by the 'Nearness' criterion' (below).

In this context brother or sister means children who live as brother and sister in the same house, including natural brothers or sisters, adopted siblings, stepbrothers or sisters, foster brothers or sisters.

- Children who live in the Priority Area detailed below Children will be ranked according to the distance from their home to the Dartford Bridge Community Primary School with those living closest being ranked highest. The distance is measured between the child's permanent address and the school in a straight-line National Land and Property Gazetteer (NLPG) address point data address point data. Distances are measured from a point within the child's home to a similarly defined point within the school as specified by NLPG. A map displaying the priority catchment area is provided below.
- Health and Special Access Reasons Medical, health, social and special access reasons will be applied in accordance with the school's legal obligations, in particular those under the Equality Act 2010. Priority will be given to those children whose mental or physical impairment means they have a demonstrable and significant need to attend a particular school. Equally this priority will apply to children whose parents'/guardians' physical or mental health or social needs mean that they have a demonstrable and significant need to attend a particular school. Such claims will need to be supported by written evidence from a suitably qualified medical or other practitioner who can demonstrate a special connection between these needs and the particular school.

• Nearness of children's homes to school - we use the distance between the child's permanent home address and the school, measured in a straight line using National Land and Property Gazetteer (NLPG) address point data. Distances are measured from a point defined as within the child's home to a point defined as within the school as specified by NLPG. The same address point on the school site is used for everybody. When we apply the distance criterion for an oversubscribed Community or Voluntary Controlled school, these straight-line measurements are used to determine how close each applicant's address is to the school.

In the event of any of the above criteria being oversubscribed, priority will be given based on distance as described above with those closest being given higher priority. In the unlikely event that two or more children in all other ways have equal eligibility for the last available place at the school, the names will be issued a number and drawn randomly to decide which child should be given the place.

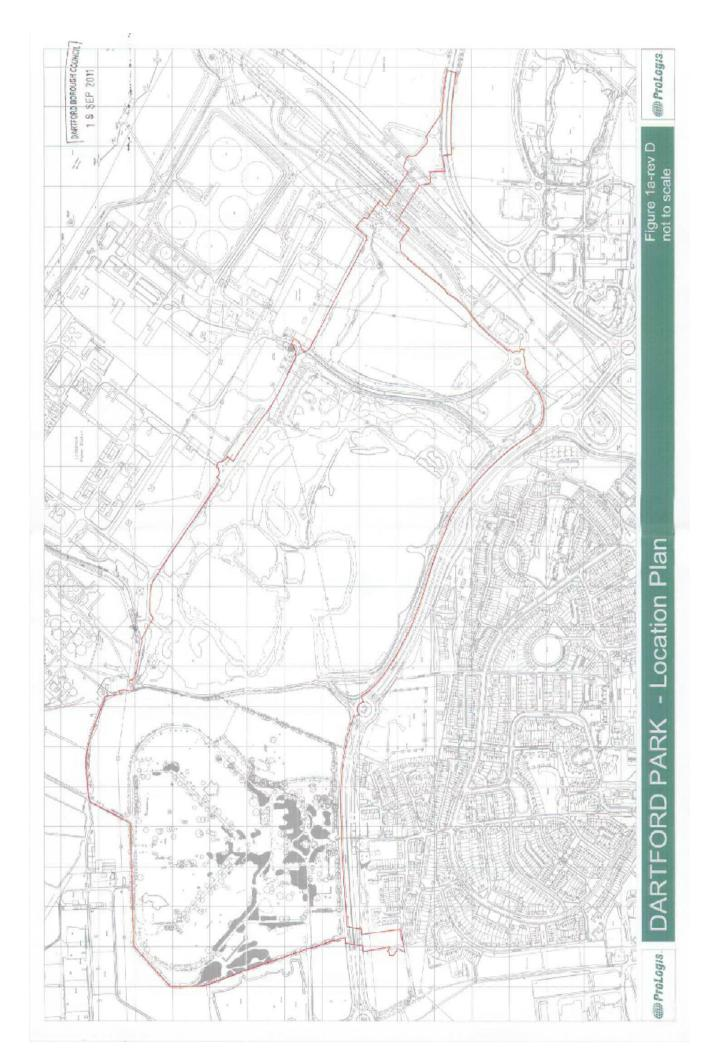
If siblings from multiple births (twins, triplets, etc) apply for a school and the school would reach its Published Admission Number (PAN) after admitting one or more, but before admitting all of those siblings, the LA will offer a place to each of the siblings, even if doing so takes the school above its PAN. If the admissions are to Year R, and so result in a breach of infant class size legislation, the additional pupil(s) will be treated as "excepted" for the time they are in an infant class or until the numbers fall back to the current infant class size limit, as defined in the School Admissions Code.

Waiting list will be held for at least the first term of the academic year in oversubscription criteria order.

Where an offer has been made, the school will provide for the admission of all children in the September following their fourth birthday. Parents can choose to defer the date their child is admitted to the school until later in the school year, but not beyond the start of the term after their child reaches compulsory school age and not beyond the beginning of the final term of the school year. Where parents wish, children may attend part-time until later in the school year, but not beyond the start of the term after their child reaches compulsory school age.

Requests for admission to Reception outside of the normal age group should be made to the Headteacher of each preferred school as early as possible in the admissions round associated with that child's date of birth. This will allow the school and admissions authority sufficient time to make a decision before the closing date. Parents are not expected to provide evidence to support their request to defer their application, however where provided it must be specific to the child in question. This might include medical or Educational Psychologist reports. There is no legal requirement for this medical or educational evidence to be secured from an appropriate professional, however, failure to provide this may impede a school's ability to agree to deferral. Parents are required to complete an application for the normal point of entry at the same time, in case their request is declined. This application can be cancelled if the school agrees to accept a deferred application for entry into Year R the following year. Deferred applications must be made via paper Reception Common Application Form (RCAF) to the LA, with written confirmation from each named school attached. Deferred applications will be processed in the same way as all applications for the cohort in the following admissions round and

offers will be made in accordance with each school's oversubscription advice is available at www.kent.gov.uk/primaryadmission	criteria.	Further



Proposed Oversubscription Criteria for Eastchurch CE Primary School

Before the application of oversubscription criteria, children with an Education, Health and Care Plan which names the school will be admitted. As a result of this, the published admissions number will be reduced accordingly.

If the number of preferences for the school is more than the number of spaces available, places will be allocated in the following priority order:

- Children in Local Authority Care or Previously in Local Authority Care a
 'looked after child' or a child who was previously looked after but immediately
 after being looked after became subject to an adoption, child arrangements, or
 special guardianship order. A looked after child is a child who is (a) in the care of
 a local authority, or (b) being provided with accommodation by a local authority in
 the exercise of their social services functions (see the definition in Section 22(1)
 of the Children Act 1989).
- **Current Family Association** a brother or sister in the same school at the time of entry where the family continue to live at the same address as when the sibling was admitted or if they have moved live within 2 miles of the school, or have moved to a property that is nearer to the school than the previous property as defined by the 'Nearness' criterion' (below).

In this context brother or sister means children who live as brother and sister in the same house, including natural brothers or sisters, adopted siblings, stepbrothers or sisters, foster brothers or sisters.

- Health and Special Access Reasons Medical, health, social and special access reasons will be applied in accordance with the school's legal obligations, in particular those under the Equality Act 2010. Priority will be given to those children whose mental or physical impairment means they have a demonstrable and significant need to attend a particular school. Equally this priority will apply to children whose parents'/guardians', physical or mental health or social needs means that they have a demonstrable and significant need to attend a particular school. Such claims will need to be supported by written evidence from a suitably qualified medical or other practitioner who can demonstrate a special connection between these needs and the particular school.
- Nearness of children's homes to a point equidistant between the Eastchurch site and the Warden Bay site of Eastchurch CE Primary School we use the distance between the child's permanent home address and the equidistant point between the Eastchurch site and the Warden Bay site of Eastchurch CE Primary School. This is measured in a straight line using National Land and Property Gazetteer (NLPG) address point data. Distances are measured from a point defined as within the child's home to a defined point equidistant between the two school sites as specified by NLPG. The same coordinate for the equidistant point is used for everybody. These straight line

measurements are used to determine how close each applicant's address is to the equidistant point and children will be ranked in order of shortest distance first.

In the event of any of the above criteria being oversubscribed, priority will be given based on distance as described above with those closest being given higher priority. In the unlikely event that two or more children in all other ways have equal eligibility for the last available place at the school, the names will be issued a number and drawn randomly to decide which child should be given the place.

If siblings from multiple births (twins, triplets, etc) apply for a school and the school would reach its Published Admission Number (PAN) after admitting one or more, but before admitting all of those siblings, the LA will offer a place to each of the siblings, even if doing so takes the school above its PAN. If the admissions are to Year R, and so result in a breach of infant class size legislation, the additional pupil(s) will be treated as "excepted" for the time they are in an infant class or until the numbers fall back to the current infant class size limit, as defined in the School Admissions Code.

Waiting list will be held for at least the first term of the academic year in oversubscription criteria order.

Where an offer has been made, the school will provide for the admission of all children in the September following their fourth birthday. Parents can choose to defer the date their child is admitted to the school until later in the school year, but not beyond the start of the term after their child reaches compulsory school age and not beyond the beginning of the final term of the school year. Where parents wish, children may attend part-time until later in the school year, but not beyond the start of the term after their child reaches compulsory school age.

Requests for admission to Reception outside of the normal age group should be made to the Headteacher of each preferred school as early as possible in the admissions round associated with that child's date of birth. This will allow the school and admissions authority sufficient time to make a decision before the closing date. Parents are not expected to provide evidence to support their request to defer their application, however where provided it must be specific to the child in question. This might include medical or Educational Psychologist reports. There is no legal requirement for this medical or educational evidence to be secured from an appropriate professional, however, failure to provide this may impede a school's ability to agree to deferral. Parents are required to complete an application for the normal point of entry at the same time, in case their request is declined. This application can be cancelled if the school agrees to accept a deferred application for entry into Year R the following year. Deferred applications must be made via paper Reception Common Application Form (RCAF) to the LA, with written confirmation from each named school attached. Deferred applications will be processed in the same way as all applications for the cohort in the following admissions round and offers will be made in accordance with each school's oversubscription criteria. Further advice is available at www.kent.gov.uk/primaryadmissions

Proposed Oversubscription Criteria for St Peters CE Primary School

Before the application of oversubscription criteria, children with an Education, Health and Care Plan which names the school will be admitted. As a result of this, the published admissions number will be reduced accordingly.

If the number of preferences for the school is more than the number of spaces available, places will be allocated in the following priority order:

- Children in Local Authority Care or Previously in Local Authority Care a 'looked after child' or a child who was previously looked after but immediately after being looked after became subject to an adoption, child arrangements, or special guardianship order. A looked after child is a child who is (a) in the care of a local authority, or (b) being provided with accommodation by a local authority in the exercise of their social services functions (see the definition in Section 22(1) of the Children Act 1989).
- Current Family Association a brother or sister in the same school at the
 time of entry where the family continue to live at the same address as when
 the sibling was admitted or if they have moved live within 2 miles of the
 school, or have moved to a property that is nearer to the school than the
 previous property as defined by the 'Nearness' criterion' (below).

Linked infant and junior schools are considered to be the same school for this criterion. If sibling priority is lost (as above), it will not be reinstated when a child transfers from an infant school to the linked junior school.

Where a child is transferring from Year 2 and would not be attending the infant school from the start of the next academic year, but applied for the linked junior school, the sibling link would not be broken for a child applying for the infant school.

In this context brother or sister means children who live as brother and sister in the same house, including natural brothers or sisters, adopted siblings, stepbrothers or sisters, foster brothers or sisters.

• Health and Special Access Reasons – Medical, health, social and special access reasons will be applied in accordance with the school's legal obligations, in particular those under the Equality Act 2010. Priority will be given to those children whose mental or physical impairment means they have a demonstrable and significant need to attend a particular school. Equally this priority will apply to children whose parents'/guardians' physical or mental health or social needs mean that they have a demonstrable and significant need to attend a particular school. Such claims will need to be supported by written evidence from a suitably qualified medical or other practitioner who can demonstrate a special connection between these needs and the particular school.

- Children who live in the Unparished area of Tunbridge Wells Children will be ranked according to the distance from their home to St Peters CE Primary School with those living closest being ranked highest. The distance is measured between the child's permanent address and the school in a straight line using the National Land and Property Gazetteer (NLPG) address point data. Distances are measured from a point defined as within the child's home to a point defined as within the school as specified by NLPG. The same address point on the school site is used for everybody. A map displaying the priority area is provided below.
- Nearness of children's homes to school we use the distance between the child's permanent home address and the school, measured in a straight line using the National Land and Property Gazetteer (NLPG) address point. Distances are measured from a point defined as within the child's home to a point defined as within the school as specified by NLPG. The same address point on the school site is used for everybody. When we apply the distance criterion for an oversubscribed Community or Voluntary Controlled school, these straight line measurements are used to determine how close each applicant's address is to the school.

Where new build housing development requires a new school or the significant enlargement of an existing school the 'Nearness' criterion will allow for a catchment area (defined by a map) to be created for the relevant school. This will be included in the Statutory Public Notice and admissions determination and will be valid for a period not exceeding three rounds of admissions.

In the event of any of the above criteria being oversubscribed, priority will be given based on distance as described above with those closest being given higher priority. In the unlikely event that two or more children in all other ways have equal eligibility for the last available place at the school, the names will be issued a number and drawn randomly to decide which child should be given the place.

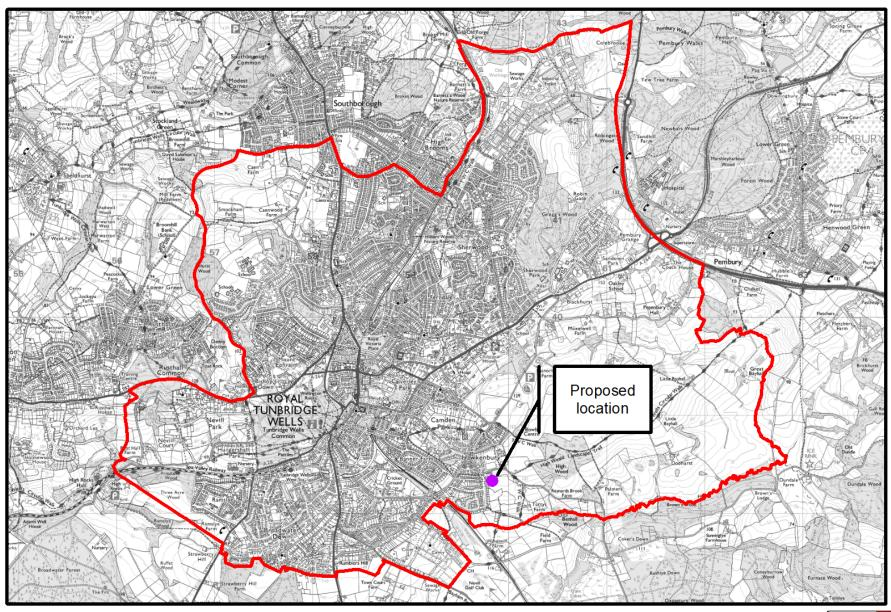
If siblings from multiple births (twins, triplets, etc) apply for a school and the school would reach its Published Admission Number (PAN) after admitting one or more, but before admitting all of those siblings, the LA will offer a place to each of the siblings, even if doing so takes the school above its PAN. If the admissions are to Year R, and so result in a breach of infant class size legislation, the additional pupil(s) will be treated as "excepted" for the time they are in an infant class or until the numbers fall back to the current infant class size limit, as defined in the School Admissions Code.

Waiting list will be held for at least the first term of the academic year in oversubscription criteria order.

Where an offer has been made, the school will provide for the admission of all children in the September following their fourth birthday. Parents can choose to defer the date their child is admitted to the school until later in the school year, but not beyond the start of the term after their child reaches compulsory school age and not beyond the beginning of the final term of the school year. Where parents wish, children may attend part-time until later in the school year, but not beyond the start of the term after their child reaches compulsory school age.


Requests for admission to Reception outside of the normal age group should be made to the Headteacher of each preferred school as early as possible in the admissions round associated with that child's date of birth. This will allow the school and admissions authority sufficient time to make a decision before the closing date. Parents are not expected to provide evidence to support their request to defer their application, however where provided it must be specific to the child in question. This might include medical or Educational Psychologist reports. There is no legal requirement for this medical or educational evidence to be secured from an appropriate professional, however, failure to provide this may impede a school's ability to agree to deferral. Parents are required to complete an application for the normal point of entry at the same time, in case their request is declined. This application can be cancelled if the school agrees to accept a deferred application for entry into Year R the following year. Deferred applications must be made via paper Reception Common Application Form (RCAF) to the LA, with written confirmation from each named school attached. Deferred applications will be processed in the same way as all applications for the cohort in the following admissions round and offers will be made in accordance with each school's oversubscription criteria. Further advice is available at www.kent.gov.uk/primaryadmissions

St Peter's Primary and Unparished Tunbridge Wells



This map is reproduced from Ordnance Survey material with the permission of Ordnance Survey on behalf of the Controller of Her Majesty's Stationery Office © Crown Copyright and database right 2017.

Unauthorised reproduction infringes Crown copyright and may lead to prosecution or civil proceedings. 100019238





Proposed Oversubscription Criteria for Tunbury Primary School

Before the application of oversubscription criteria, children with an Education, Health and Care Plan which names the school will be admitted. As a result of this, the published admissions number will be reduced accordingly.

If the number of preferences for the school is more than the number of spaces available, places will be allocated in the following priority order:

- Children in Local Authority Care or Previously in Local Authority Care a
 'looked after child' or a child who was previously looked after but immediately
 after being looked after became subject to an adoption, child arrangements, or
 special guardianship order. A looked after child is a child who is (a) in the care of
 a local authority, or (b) being provided with accommodation by a local authority in
 the exercise of their social services functions (see the definition in Section 22(1)
 of the Children Act 1989).
- Current Family Association a brother or sister in the same school at the
 time of entry where the family continue to live at the same address as when
 the sibling was admitted or if they have moved live within 2 miles of the
 school, or have moved to a property that is nearer to the school than the
 previous property as defined by the 'Nearness' criterion' (below).

In this context brother or sister means children who live as brother and sister in the same house, including natural brothers or sisters, adopted siblings, stepbrothers or sisters, foster brothers or sisters.

Where a child secures and accepts a place at the school through the coordinated admissions process but has yet to start, other siblings would gain priority under this criterion where they apply via the in year admissions process.

- Children who live within a 0.5 mile radius of the school Children will be ranked according to the distance from their home to Tunbury Primary School with those living closest being ranked highest. The distance is measured between the child's permanent address and the school in a straight line using the National Land and Property Gazetteer (NLPG) address point data. Distances are measured from a point defined as within the child's home to a point defined as within the school as specified by NLPG. The same address point on the school site is used for everybody. A map displaying the priority area is provided below.
- Children who live in the Parish of Aylesford or Boxley and who are also within a 1.5 mile radius of the school— Children will be ranked according to the distance from their home to Tunbury Primary School with those living closest being ranked highest. The distance is measured between the child's permanent address and the school in a straight line using the National Land and Property Gazetteer (NLPG) address point data. Distances are measured from a point defined as within the child's home to a point defined as within

the school as specified by NLPG. The same address point on the school site is used for everybody. A map displaying the priority area is provided below.

- Health and Special Access Reasons Medical, health, social and special access reasons will be applied in accordance with the school's legal obligations, in particular those under the Equality Act 2010. Priority will be given to those children whose mental or physical impairment means they have a demonstrable and significant need to attend a particular school. Equally this priority will apply to children whose parents'/guardians' physical or mental health or social needs mean that they have a demonstrable and significant need to attend a particular school. Such claims will need to be supported by written evidence from a suitably qualified medical or other practitioner who can demonstrate a special connection between these needs and the particular school.
- Nearness of children's homes to school we use the distance between the child's permanent home address and the school, measured in a straight line using the National Land and Property Gazetteer (NLPG) address point data address point data. Distances are measured from a point defined as within the child's home to a point defined as within the school as specified by NLPG. The same address point on the school site is used for everybody. When we apply the distance criterion for an oversubscribed Community or Voluntary Controlled school, these straight line measurements are used to determine how close each applicant's address is to the school.

In the event of any of the above criteria being oversubscribed, priority will be given based on distance as described above with those closest being given higher priority. In the unlikely event that two or more children in all other ways have equal eligibility for the last available place at the school, the names will be issued a number and drawn randomly to decide which child should be given the place.

If siblings from multiple births (twins, triplets, etc) apply for a school and the school would reach its Published Admission Number (PAN) after admitting one or more, but before admitting all of those siblings, the LA will offer a place to each of the siblings, even if doing so takes the school above its PAN. If the admissions are to Year R, and so result in a breach of infant class size legislation, the additional pupil(s) will be treated as "excepted" for the time they are in an infant class or until the numbers fall back to the current infant class size limit, as defined in the School Admissions Code.

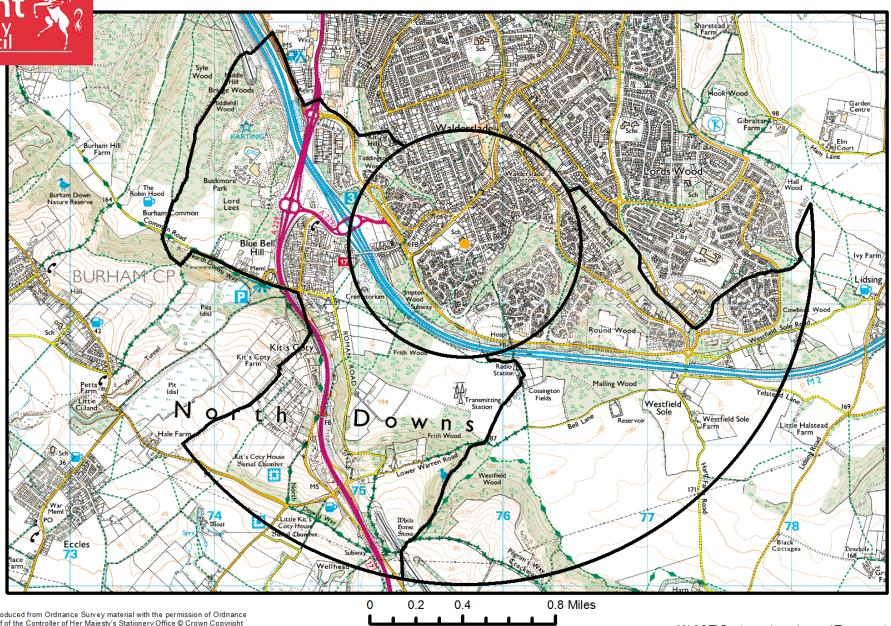
Waiting list will be held for at least the first term of the academic year in oversubscription criteria order.

Where an offer has been made, the school will provide for the admission of all children in the September following their fourth birthday. Parents can choose to defer the date their child is admitted to the school until later in the school year, but not beyond the start of the term after their child reaches compulsory school age and not beyond the beginning of the final term of the school year. Where parents wish, children may attend part-time until later in the school year, but not beyond the start of the term after their child reaches compulsory school age.

Requests for admission to Reception outside of the normal age group should be made to the Headteacher of each preferred school as early as possible in the admissions round associated with that child's date of birth. This will allow the school and admissions authority sufficient time to make a decision before the closing date. Parents are not expected to provide evidence to support their request to defer their application, however where provided it must be specific to the child in question. This might include medical or Educational Psychologist reports. There is no legal requirement for this medical or educational evidence to be secured from an appropriate professional, however, failure to provide this may impede a school's ability to agree to deferral. Parents are required to complete an application for the normal point of entry at the same time, in case their request is declined. This application can be cancelled if the school agrees to accept a deferred application for entry into Year R the following year. Deferred applications must be made via paper Reception Common Application Form (RCAF) to the LA, with written confirmation from each named school attached. Deferred applications will be processed in the same way as all applications for the cohort in the following admissions round and offers will be made in accordance with each school's oversubscription criteria. Further advice is available at

www.kent.gov.uk/primaryadmissions

Tunbury Primary, half mile zone and 1.5 mile (Boxley & Aylesford only)



This map is reproduced from Ordnance Survey material with the permission of Ordnance Survey on behalf of the Controller of Her Majesty's Stationery Office @ Crown Copyright and database right 2011.

Unauthorised reproduction infringes Crown copyright and may lead to prosecution or civil proceedings, 100019238

Produced by: Admissions and Transport Dated

K:\A&T\Systems team\maps\Transport

Proposed Oversubscription Criteria for Whitfield Aspen Primary School

Before the application of oversubscription criteria, children with an Education, Health and Care Plan which names the school will be admitted. As a result of this, the published admissions number will be reduced accordingly.

If the number of preferences for the school is more than the number of spaces available, places will be allocated in the following priority order:

- Children in Local Authority Care or Previously in Local Authority Care a 'looked after child' or a child who was previously looked after but immediately after being looked after became subject to an adoption, child arrangements, or special guardianship order. A looked after child is a child who is (a) in the care of a local authority, or (b) being provided with accommodation by a local authority in the exercise of their social services functions (see the definition in Section 22(1) of the Children Act 1989).
- Current Family Association a brother or sister in the same school at the time
 of entry where the family continue to live at the same address as when the sibling
 was admitted or if they have moved live within 2 miles of the school, or
 have moved to a property that is nearer to the school than the previous property
 as defined by the 'Nearness' criterion' (below).

In this context brother or sister means children who live as brother and sister in the same house, including natural brothers or sisters, adopted siblings, stepbrothers or sisters, foster brothers or sisters.

Where a child secures and accepts a place at the school through the coordinated admissions process but has yet to start, other siblings would gain priority under this criterion where they apply via the in year admissions process.

- Health and Special Access Reasons Medical, health, social and special access reasons will be applied in accordance with the school's legal obligations, in particular those under the Equality Act 2010. Priority will be given to those children whose mental or physical impairment means they have a demonstrable and significant need to attend a particular school. Equally this priority will apply to children whose parents'/guardians' physical or mental health or social needs mean that they have a demonstrable and significant need to attend a particular school. Such claims will need to be supported by written evidence from a suitably qualified medical or other practitioner who can demonstrate a special connection between these needs and the particular school.
- Nearness of children's homes to school Children will be ranked according to the distance from their home to the nearest of either the Mayfield Road site or the Archers Court Road site of Whitfield Aspen school, with those living closest being ranked highest. The distance is measured between the child's permanent address and the school in a straight line using the National Land and Property Gazetteer (NLPG) address point data. Distances are measured from a point defined as within the child's home to a point defined as within the school as specified by NLPG. The same address point on the school site is used for everybody.

In the event of any of the above criteria being oversubscribed, priority will be given based on distance as described above with those closest being given higher priority. In the unlikely event that two or more children in all other ways have equal eligibility for the last available place at the school, the names will be issued a number and drawn randomly to decide which child should be given the place.

If siblings from multiple births (twins, triplets, etc) apply for a school and the school would reach its Published Admission Number (PAN) after admitting one or more, but before admitting all of those siblings, the LA will offer a place to each of the siblings, even if doing so takes the school above its PAN. If the admissions are to Year R, and so result in a breach of infant class size legislation, the additional pupil(s) will be treated as "excepted" for the time they are in an infant class or until the numbers fall back to the current infant class size limit, as defined in the School Admissions Code.

Waiting list will be held for at least the first term of the academic year in oversubscription criteria order.

Where an offer has been made, the school will provide for the admission of all children in the September following their fourth birthday. Parents can choose to defer the date their child is admitted to the school until later in the school year, but not beyond the start of the term after their child reaches compulsory school age and not beyond the beginning of the final term of the school year. Where parents wish, children may attend part-time until later in the school year, but not beyond the start of the term after their child reaches compulsory school age.

Requests for admission to Reception outside of the normal age group should be made to the Headteacher of each preferred school as early as possible in the admissions round associated with that child's date of birth. This will allow the school and admissions authority sufficient time to make a decision before the closing date. Parents are not expected to provide evidence to support their request to defer their application, however where provided it must be specific to the child in question. This might include medical or Educational Psychologist reports. There is no legal requirement for this medical or educational evidence to be secured from an appropriate professional, however, failure to provide this may impede a school's ability to agree to deferral. Parents are required to complete an application for the normal point of entry at the same time, in case their request is declined. This application can be cancelled if the school agrees to accept a deferred application for entry into Year R the following year. Deferred applications must be made via paper Reception Common Application Form (RCAF) to the LA, with written confirmation from each named school attached. Deferred applications will be processed in the same way as all applications for the cohort in the following admissions round and offers will be made in accordance with each school's oversubscription criteria. Further advice is available at

www.kent.gov.uk/primaryadmissions

Linked Infant and Junior Schools

DFE NO	Infant School Name	Linked With	DFE NO	Junior School Name
2514	Brookfield Infant School	Linked With	5223	Brookfield Junior School
2329	Callis Grange Nursery and Infant School	Linked With	3360	St Peter-in-Thanet Church of England Junior School*
2574	Downs View Infant School	Linked With	2052	Kennington Church of England Junior School*
2263	Herne Bay Infant School	Linked With	5206	Herne Bay Junior School *
3295	Herne CE Infant & Nursery School	Linked With	3338	Herne CE (Aided) Junior School *
2459	Riverhead Infant School	Linked With	2141	Amherst School (Academy) Trust *
2626	Sandwich Infant School	Linked With	2627	Sandwich Junior School
2119	Shears Green Infant School***	<u>Linked With</u>	2431	Shears Green Junior School***
2337	St Crispin's Community Infant School	Linked With	3181	St Saviour's Church of England Junior School
3322	St James' Church of England Infant School *	Linked With	3049	St James's Church of England Junior School
3073	St Michael's Church of England Infant School	Linked With	3072	St Michael's Church of England Junior School
2328	St Mildred's Infant School	Linked With	2523	Upton Junior School*
2474	St Paul's Infant School	Linked With	2175	North Borough Junior School
2611	St Stephen's Infant School	Linked With	2608	St. Stephen's Junior School *
3081	Thurnham Church of England Infant School	Linked With	5203	Roseacre Junior School*
2276	Willesborough Infant School	Linked With	5226	Willesborough Junior School *

* Own admission authority Schools

^{***} Please note at time of going to consultation these schools are awaiting an academy order

Appendix 2C (2)

Proposed Published Admission Numbers for Community and Voluntary Controlled Infant, Junior and Primary Schools in Kent:

DfE no.	School name	District	Sub Type	Status	2020 PAN
3909	Ashford Oaks Community Primary School	Ashford	Primary	Community	60
2278	Bethersden Primary School	Ashford	Primary	Community	20
3136	Brabourne CEP School	Ashford	Primary	Voluntary Controlled	15
2574	Downs View Infant School	Ashford	Infant	Community	90
2272	East Stour Primary School	Ashford	Primary	Community	60
3199	Egerton CEP School	Ashford	Primary	Voluntary Controlled	30
2282	Great Chart Primary School	Ashford	Primary	Community	60
3139	High Halden CEP School	Ashford	Primary	Voluntary Controlled	15
3134	John Mayne CEP School	Ashford	Primary	Voluntary Controlled	20
3284	Lady Joanna Thornhill (Endowed) Primary School	Ashford	Primary	Voluntary Controlled	60
2287	Rolvenden Primary School	Ashford	Primary	Community	14
3138	St. Mary's CEP School, Chilham	Ashford	Primary	Voluntary Controlled	15
2275	Victoria Road Primary School	Ashford	Primary	Community	30
2276	Willesborough Infant School	Ashford	Infant	Community	120
3145	Woodchurch CEP School	Ashford	Primary	Voluntary Controlled	26
3120	Barham CEP School	Canterbury	Primary	Voluntary Controlled	30
2258	Blean Primary School	Canterbury	Primary	Community	60
3122	Bridge & Patrixbourne CEP School	Canterbury	Primary	Voluntary Controlled	60
2259	Chartham Primary School	Canterbury	Primary	Community	60
3123	Chislet CEP School	Canterbury	Primary	Voluntary Controlled	14
2263	Herne Bay Infant School	Canterbury	Infant	Community	120
3295	Herne CEI School	Canterbury	Infant	Voluntary Controlled	90
2265	Hoath Primary School	Canterbury	Primary	Community	15
3126	Littlebourne CEP School	Canterbury	Primary	Voluntary Controlled	15
2607	Parkside Community Primary School	Canterbury	Primary	Community	30
2000	St John's CofE Primary School	Canterbury	Primary	Voluntary Controlled	60
3129	St. Alphege CEI School	Canterbury	Infant	Voluntary Controlled	60
3289	St. Peter's Methodist Primary School, Canterbury	Canterbury	Primary	Voluntary Controlled	30
2611	St. Stephen's Infant School	Canterbury	Infant	Community	90
2268	Westmeads Community Infant School	Canterbury	Infant	Community	60
3130	Wickhambreaux CEP School	Canterbury	Primary	Voluntary Controlled	15
2120	Bean Primary School	Dartford	Primary	Community	30
2689	Craylands School, The	Dartford	Primary	Community	60
2062	Darenth Community Primary School	Dartford	Primary	Community	30
3919	Dartford Bridge Community Primary School	Dartford	Primary	Community	60
5229	Fleetdown Primary School	Dartford	Primary	Community	90
3296	Langafel CEP School	Dartford	Primary	Voluntary Controlled	45
2066	Maypole Primary School	Dartford	Primary	Community	60
2454	Aycliffe Community Primary School	Dover	Primary	Community	20
2648	Aylesham Primary School	Dover	Primary	Community	60
2559	Capel-le-Ferne Primary School	Dover	Primary	Community	30
3163	Downs CEP School, The	Dover	Primary	Voluntary Controlled	60

3167	Eastry CEP School	Dover	Primary	Voluntary Controlled	30
2320	Eythorne Elvington Community Primary School	Dover	Primary	Community	20
3168	Goodnestone CEP School	Dover	Primary	Voluntary Controlled	10
3916	Green Park Community Primary School	Dover	Primary	Community	60
3169	Guston CEP School	Dover	Primary	Voluntary Controlled	22
3911	Hornbeam Primary School	Dover	Primary	Community	30
3173	Kingsdown & Ringwould CEP School	Dover	Primary	Voluntary Controlled	30
2318	Langdon Primary School	Dover	Primary	Community	15
2321	Lydden Primary School	Dover	Primary	Community	12
3171	Nonington CEP School	Dover	Primary	Voluntary Controlled	12
3172	Northbourne CEP School	Dover	Primary	Voluntary Controlled	20
2322	Preston Primary School	Dover	Primary	Community	20
2312	River Primary School	Dover	Primary	Community	60
2659	Sandown School	Dover	Primary	Community	60
2626	Sandwich Infant School	Dover	Infant	Community	56
2627	Sandwich Junior School	Dover	Junior	Community	60
3175	Sibertswold CEP School	Dover	Primary	Voluntary Controlled	30
2532	St. Margaret's-at-Cliffe Primary School	Dover	Primary	Community	30
2471	Whitfield and Aspen School	Dover	Primary	Community	78
2326	Wingham Primary School	Dover	Primary	Community	30
2327	Worth Primary School	Dover	Primary	Community	10
2095	Cecil Road Primary and Nursery School***	Gravesham	Primary	Community	54
2094	Cobham Primary School	Gravesham	Primary	Community	30
2109	Higham Primary School	Gravesham	Primary	Community	30
2674	Kings Farm Primary School	Gravesham	Primary	Community	52
2116	Lawn Primary School***	Gravesham	Primary	Community	30
2525	Painters Ash Primary Schoo***I	Gravesham	Primary	Community	60
2119	Shears Green Infant School***	Gravesham	Infant	Community	120
2431	Shears Green Junior School***	Gravesham	Junior	Community	120
2509	Singlewell Primary School	Gravesham	Primary	Community	60
2519	Vigo Village School	Gravesham	Primary	Community	30
2161	Boughton Monchelsea Primary School	Maidstone	Primary	Community	30
3061	Bredhurst CEP School	Maidstone	Primary	Voluntary Controlled	15
2171	Brunswick House Primary School	Maidstone	Primary	Community	60
2163	East Farleigh Primary School	Maidstone	Primary	Community	30
3898	Greenfields Community Primary School	Maidstone	Primary	Community	45
3067	Harrietsham CEP School	Maidstone	Primary	Voluntary Controlled	60
2165	Headcorn Primary School	Maidstone	Primary	Community	60
2166	Hollingbourne Primary School	Maidstone	Primary	Community	15
2578	Kingswood Primary School	Maidstone	Primary	Community	20
3091	Laddingford St. Mary's CEP School	Maidstone	Primary	Voluntary Controlled	13
3069	Leeds & Broomfield CEP School	Maidstone	Primary	Voluntary Controlled	15
2168	Lenham Primary School	Maidstone	Primary	Community	30
2520	Madginford Primary School	Maidstone	Primary	Community	90
2183	Marden Primary School	Maidstone	Primary	Community	40
2175	North Borough Junior School	Maidstone	Junior	Community	90
3906	Palace Wood Primary School	Maidstone	Primary	Community	60
2176	Park Way Primary School	Maidstone	Primary	Community	45
2169	Platts Heath Primary School	Maidstone	Primary	Community	13
2552	Sandling Primary School	Maidstone	Primary	Community	60
				•	30
2586	Senacre Wood Primary School	Maidstone	Primary	Community	00
3090		Maidstone Maidstone	Primary Primary	•	17
	Senacre Wood Primary School St. Margaret's CEP School, Collier Street St. Michael's CEI School, Maidstone		Primary Primary Infant	Voluntary Controlled Voluntary Controlled	+

2474 St. Paul's Infant School Maidstone Infant Community 75						
Staplehurst School Maidstone Primary Community 30	2474	St. Paul's Infant School	Maidstone	Infant	Community	90
Sulton Valence Primary School Maidstone Primary Community 30					'	
Thurnham CEI School Maidstone Infant Voluntary Controlled 90		·			,	
Julicombe GEP School Maidstone Primary Voluntary Controlled 15 852 853 854 855 855 855 855 855 855	-	·			•	
2853 West Barorugh Primary School Maidstone Primary Community 60 3052 Yalding St. Peter & St. Paul CEP School Sevenoaks Primary Voluntary Controlled 60 2088 Crockenhill Primary School Sevenoaks Primary Voluntary Controlled 60 3056 Crockenhill Primary School Sevenoaks Primary Community 30 3056 Crockenhill Primary School Sevenoaks Primary Community 30 3056 Crockenhill Primary School Sevenoaks Primary Community 30 3130 Dutnon Green Primary School Sevenoaks Primary Community 30 2134 Four Elms Primary School Sevenoaks Primary Community 90 2134 Falstead Community Primary School Sevenoaks Primary Community 90 2136 High Firs Primary School Sevenoaks Primary Community 30 2137 Leigh Primary School Sevenoaks Primary Community 60<					-	
Yalding St. Peter & St. Paul CEP School Sevenoaks Primary Voluntary Controlled 24					-	
Sevenoaks				,	· · · · · · · · · · · · · · · · · · ·	
Sevenoaks Primary Community 30		-		,	1	
Sevenoaks Primary Voluntary Controlled 20			+	1	-	
Downsview Primary Sevenoaks Primary Community 30		,		-	•	
Dunton Green Primary School Sevenoaks Primary Community 15	-			-	<u> </u>	
Fawkham CEP School Sevenoaks Primary Voluntary Controlled 15		,			•	
Four Elms Primary School Sevenoaks Primary Community 25		·				
Halstead Community Primary School Sevenoaks Primary Community 25				-		
Hextable Primary School Sevenoaks Primary Community 90		-		,	·	
2615 High Firs Primary School Sevenoaks Primary Community 30 2136 Kemsing Primary School Sevenoaks Primary Community 30 2137 Leigh Primary School Sevenoaks Primary Community 23 2682 New Ash Green Primary School Sevenoaks Primary Community 60 2138 Otford Primary School Sevenoaks Primary Community 60 2459 Riverhead Infant School Sevenoaks Primary Voluntary Controlled 60 2632 Sevenoaks Primary School Sevenoaks Primary Community 90 2632 Sevenoaks Primary School Sevenoaks Primary Community 90 2148 Shores Primary School Sevenoaks Primary Voluntary Controlled 30 3010 St. Lawrence CEP School Sevenoaks Primary Voluntary Controlled 15 3013 St. Paul's CEP School Sevenoaks Primary Voluntary Controlled 15 2147 Weald Community Primary School Seven	-	, ,			•	
2136 Kemsing Primary School Sevenoaks Primary Community 30 2137 Leigh Primary School Sevenoaks Primary Community 23 2882 New Ash Green Primary School Sevenoaks Primary Community 60 2138 Otford Primary School Sevenoaks Primary Community 60 2459 Riverhead Infant School Sevenoaks Infant Community 90 2459 Seal CEP School Sevenoaks Primary Voluntary Controlled 60 2632 Sevenoaks Primary School Sevenoaks Primary Voluntary Controlled 60 27148 Shoreham Village School Sevenoaks Primary Voluntary Controlled 15 2801 St. John's CEP School Sevenoaks Primary Voluntary Controlled 15 2901 St. Paul's CEP School Sevenoaks Primary Voluntary Controlled 15 3043 Sundridge & Brasted CEP School Sevenoaks Primary Voluntary Controlled 15			Sevenoaks	-	· · · · · · · · · · · · · · · · · · ·	
2137 Leigh Primary School Sevenoaks Primary Community 23 2682 New Ash Green Primary School Sevenoaks Primary Community 60 2459 Riverhead Infant School Sevenoaks Primary Community 90 3035 Seal CEP School Sevenoaks Primary Voluntary Controlled 60 2452 Sevenoaks Primary School Sevenoaks Primary Voluntary Controlled 60 2448 Shoreham Village School Sevenoaks Primary Voluntary Controlled 30 3037 St. John's CEP School, Sevenoaks Sevenoaks Primary Voluntary Controlled 30 3101 St. Lawrence CEP School Sevenoaks Primary Voluntary Controlled 12 3103 Sundridge & Brasted CEP School Sevenoaks Primary Voluntary Controlled 15 3146 Bodsham CEP School Sevenoaks Primary Voluntary Controlled 15 3137 Brookland CEP School Folkestone & Hythe Primary Voluntary	2615	High Firs Primary School	Sevenoaks	Primary	Community	
2137 Leigh Primary School Sevenoaks Primary Community 23 2682 New Ash Green Primary School Sevenoaks Primary Community 60 2459 Riverhead Infant School Sevenoaks Primary Community 90 3035 Seal CEP School Sevenoaks Primary Voluntary Controlled 60 2452 Sevenoaks Primary School Sevenoaks Primary Voluntary Controlled 60 2448 Shoreham Village School Sevenoaks Primary Voluntary Controlled 30 3037 St. John's CEP School, Sevenoaks Sevenoaks Primary Voluntary Controlled 30 3101 St. Lawrence CEP School Sevenoaks Primary Voluntary Controlled 12 3103 Sundridge & Brasted CEP School Sevenoaks Primary Voluntary Controlled 15 3146 Bodsham CEP School Sevenoaks Primary Voluntary Controlled 15 3137 Brookland CEP School Folkestone & Hythe Primary Voluntary		-	Sevenoaks	Primary	Community	30
2682 New Ash Green Primary School Sevenoaks Primary Community 60 2138 Otford Primary School Sevenoaks Primary Community 60 2459 Riverhead Infant School Sevenoaks Infant Community 90 3035 Seal CEP School Sevenoaks Primary Voluntary Controlled 60 2632 Sevenoaks Primary School Sevenoaks Primary Community 90 2148 Shoreham Village School Sevenoaks Primary Community 15 3037 St. John's CEP School Sevenoaks Primary Voluntary Controlled 12 3010 St. Paul's CEP School Sevenoaks Primary Voluntary Controlled 15 3043 Sundridge & Brasted CEP School Sevenoaks Primary Voluntary Controlled 15 2147 Weald Community Primary School Sevenoaks Primary Voluntary Controlled 45 3146 Bodsham CEP School Folkestone & Hythe Primary Voluntary Controlled		-		-		
2138 Otford Primary School Sevenoaks Primary Community 60 2459 Riverhead Infant School Sevenoaks Infant Community 90 3035 Seal CEP School Sevenoaks Primary Voluntary Controlled 60 2632 Sevenoaks Primary Community 90 2148 Shoreham Village School Sevenoaks Primary Community 15 3037 St. John's CEP School, Sevenoaks Sevenoaks Primary Voluntary Controlled 12 3010 St. Paul's CEP School Sevenoaks Primary Voluntary Controlled 15 3043 Sundridge & Brasted CEP School Sevenoaks Primary Voluntary Controlled 15 2147 Weald Community Primary School Sevenoaks Primary Voluntary Controlled 15 2147 Weald Community Primary School Sevenoaks Primary Voluntary Controlled 45 3146 Bodsham CEP School Folkestone & Hythe Primary Voluntary Controlled 15					-	
2459Riverhead Infant SchoolSevenoaksInfantCommunity903035Seal CEP SchoolSevenoaksPrimaryVoluntary Controlled602632Sevenoaks Primary SchoolSevenoaksPrimaryCommunity902148Shoreham Village SchoolSevenoaksPrimaryCommunity153037St. John's CEP School, SevenoaksSevenoaksPrimaryVoluntary Controlled303201St. Laurence CEP SchoolSevenoaksPrimaryVoluntary Controlled123010St. Paul's CEP SchoolSevenoaksPrimaryVoluntary Controlled153043Sundridge & Brasted CEP SchoolSevenoaksPrimaryVoluntary Controlled152147Weald Community Primary SchoolSevenoaksPrimaryVoluntary Controlled153146Bodsham CEP SchoolFolkestone & HythePrimaryVoluntary Controlled453146Bodsham CEP SchoolFolkestone & HythePrimaryVoluntary Controlled153902Hythe Bay C of E Primary SchoolFolkestone & HythePrimaryVoluntary Controlled153904Castle Hill Community Primary SchoolFolkestone & HythePrimaryVoluntary Controlled303155Lympne CEP SchoolFolkestone & HythePrimaryVoluntary Controlled303155Lyminge CEP SchoolFolkestone & HythePrimaryVoluntary Controlled302254Palmarsh Primary SchoolFolkestone & HythePrim		,			•	
3035Seal CEP SchoolSevenoaksPrimaryVoluntary Controlled602632Sevenoaks Primary SchoolSevenoaksPrimaryCommunity902148Shoreham Village SchoolSevenoaksPrimaryCommunity153037St. John's CEP School, SevenoaksSevenoaksPrimaryVoluntary Controlled303201St. Lawrence CEP SchoolSevenoaksPrimaryVoluntary Controlled123010St. Paul's CEP SchoolSevenoaksPrimaryVoluntary Controlled153043Sundridge & Brasted CEP SchoolSevenoaksPrimaryVoluntary Controlled152147Weald Community Primary SchoolSevenoaksPrimaryVoluntary Controlled152148Bodsham CEP SchoolSevenoaksPrimaryVoluntary Controlled453146Bodsham CEP SchoolFolkestone & HythePrimaryVoluntary Controlled133197Brookland CEP SchoolFolkestone & HythePrimaryVoluntary Controlled153904Castle Hill Community Primary SchoolFolkestone & HythePrimaryVoluntary Controlled163154Lyminge CEP SchoolFolkestone & HythePrimaryVoluntary Controlled302296Mundella Primary SchoolFolkestone & HythePrimaryVoluntary Controlled302254Palmarsh Primary SchoolFolkestone & HythePrimaryCommunity202545Sandgate Primary SchoolFolkestone & HythePrimary<		,				
2632Sevenoaks Primary SchoolSevenoaksPrimaryCommunity902148Shoreham Village SchoolSevenoaksPrimaryCommunity153037St. John's CEP School, SevenoaksSevenoaksPrimaryVoluntary Controlled303201St. Lawrence CEP SchoolSevenoaksPrimaryVoluntary Controlled123010St. Paul's CEP SchoolSevenoaksPrimaryVoluntary Controlled153043Sundridge & Brasted CEP SchoolSevenoaksPrimaryVoluntary Controlled152147Weald Community Primary SchoolSevenoaksPrimaryVoluntary Controlled152147Weald Community Primary SchoolSevenoaksPrimaryVoluntary Controlled453146Bodsham CEP SchoolFolkestone & HythePrimaryVoluntary Controlled453146Bodsham CEP SchoolFolkestone & HythePrimaryVoluntary Controlled133137Brookland CEP SchoolFolkestone & HythePrimaryVoluntary Controlled153904Castle Hill Community Primary SchoolFolkestone & HythePrimaryVoluntary Controlled163154Lyminge CEP SchoolFolkestone & HythePrimaryVoluntary Controlled303155Lympne CEP SchoolFolkestone & HythePrimaryVoluntary Controlled302296Mundella Primary SchoolFolkestone & HythePrimaryCommunity303153Seabrook CEP SchoolFolkestone & Hythe <td></td> <td></td> <td></td> <td></td> <td></td> <td></td>						
2148Shoreham Village SchoolSevenoaksPrimaryCommunity153037St. John's CEP School, SevenoaksSevenoaksPrimaryVoluntary Controlled303201St. Laurence CEP SchoolSevenoaksPrimaryVoluntary Controlled123010St. Paul's CEP SchoolSevenoaksPrimaryVoluntary Controlled153043Sundridge & Brasted CEP SchoolSevenoaksPrimaryVoluntary Controlled152147Weald Community Primary SchoolSevenoaksPrimaryCommunity303298West Kingsdown C.E. Primary SchoolSevenoaksPrimaryVoluntary Controlled453146Bodsham CEP SchoolFolkestone & HythePrimaryVoluntary Controlled133137Brookland CEP SchoolFolkestone & HythePrimaryVoluntary Controlled153904Castle Hill Community Primary SchoolFolkestone & HythePrimaryVoluntary Controlled153904Lyminge CEP SchoolFolkestone & HythePrimaryVoluntary Controlled303154Lyminge CEP SchoolFolkestone & HythePrimaryVoluntary Controlled303155Lympne CEP SchoolFolkestone & HythePrimaryVoluntary Controlled302296Mundella Primary SchoolFolkestone & HythePrimaryCommunity302524Palmarsh Primary SchoolFolkestone & HythePrimaryCommunity603153Seabrook CEP SchoolFolkestone & Hythe </td <td></td> <td></td> <td></td> <td></td> <td></td> <td></td>						
St. John's CEP School, Sevenoaks Sevenoaks Primary Voluntary Controlled 30 3201 St. Lawrence CEP School Sevenoaks Primary Voluntary Controlled 12 3010 St. Paul's CEP School Sevenoaks Primary Voluntary Controlled 15 3043 Sundridge & Brasted CEP School Sevenoaks Primary Voluntary Controlled 15 3043 Sundridge & Brasted CEP School Sevenoaks Primary Voluntary Controlled 15 3147 Weald Community Primary School Sevenoaks Primary Community 30 3298 West Kingsdown C.E. Primary School Sevenoaks Primary Voluntary Controlled 45 3146 Bodsham CEP School Folkestone & Hythe Primary Voluntary Controlled 13 3137 Brookland CEP School Folkestone & Hythe Primary Voluntary Controlled 15 3904 Castle Hill Community Primary School Folkestone & Hythe Primary Voluntary Controlled 60 3154 Lyminge CEP School Folkestone & Hythe Primary Voluntary Controlled 30 3155 Lympne CEP School Folkestone & Hythe Primary Voluntary Controlled 30 30 3155 Lympne CEP School Folkestone & Hythe Primary Voluntary Controlled 30 30 30 30 30 30 30 3		j		-	<u> </u>	
3201St. Lawrence CEP SchoolSevenoaksPrimaryVoluntary Controlled123010St. Paul's CEP SchoolSevenoaksPrimaryVoluntary Controlled153043Sundridge & Brasted CEP SchoolSevenoaksPrimaryVoluntary Controlled152147Weald Community Primary SchoolSevenoaksPrimaryCommunity303298West Kingsdown C.E. Primary SchoolSevenoaksPrimaryVoluntary Controlled453146Bodsham CEP SchoolFolkestone & HythePrimaryVoluntary Controlled133137Brookland CEP SchoolFolkestone & HythePrimaryVoluntary Controlled153904Castle Hill Community Primary SchoolFolkestone & HythePrimaryVoluntary Controlled163902Hythe Bay C of E Primary SchoolFolkestone & HythePrimaryVoluntary Controlled603154Lyminge CEP SchoolFolkestone & HythePrimaryVoluntary Controlled303155Lympne CEP SchoolFolkestone & HythePrimaryVoluntary Controlled302296Mundella Primary SchoolFolkestone & HythePrimaryCommunity302524Palmarsh Primary SchoolFolkestone & HythePrimaryCommunity202545Sandgate Primary SchoolFolkestone & HythePrimaryCommunity153160Selsted CEP SchoolFolkestone & HythePrimaryVoluntary Controlled153169Selsted CEP School, Folkestone<		-			<u> </u>	
St. Paul's CEP School Sevenoaks Primary Voluntary Controlled 15		*		-	-	
Sundridge & Brasted CEP School Sevenoaks Primary Voluntary Controlled 15						
2147Weald Community Primary SchoolSevenoaksPrimaryCommunity303298West Kingsdown C.E. Primary SchoolSevenoaksPrimaryVoluntary Controlled453146Bodsham CEP SchoolFolkestone & HythePrimaryVoluntary Controlled133137Brookland CEP SchoolFolkestone & HythePrimaryVoluntary Controlled153904Castle Hill Community Primary SchoolFolkestone & HythePrimaryVoluntary Controlled163902Hythe Bay C of E Primary SchoolFolkestone & HythePrimaryVoluntary Controlled603154Lyminge CEP SchoolFolkestone & HythePrimaryVoluntary Controlled303155Lympne CEP SchoolFolkestone & HythePrimaryVoluntary Controlled302296Mundella Primary SchoolFolkestone & HythePrimaryCommunity302524Palmarsh Primary SchoolFolkestone & HythePrimaryCommunity603153Seabrook CEP SchoolFolkestone & HythePrimaryVoluntary Controlled152300Sellindge Primary SchoolFolkestone & HythePrimaryVoluntary Controlled153160Selsted CEP School, FolkestoneFolkestone & HythePrimaryVoluntary Controlled303150St. Peter's CEP School, FolkestoneFolkestone & HythePrimaryVoluntary Controlled153159Stowling CEP SchoolFolkestone & HythePrimaryVoluntary Controlled15 <tr< td=""><td>-</td><td></td><td></td><td>-</td><td><u> </u></td><td></td></tr<>	-			-	<u> </u>	
3298West Kingsdown C.E. Primary SchoolSevenoaksPrimaryVoluntary Controlled453146Bodsham CEP SchoolFolkestone & HythePrimaryVoluntary Controlled133137Brookland CEP SchoolFolkestone & HythePrimaryVoluntary Controlled153904Castle Hill Community Primary SchoolFolkestone & HythePrimaryCommunity583902Hythe Bay C of E Primary SchoolFolkestone & HythePrimaryVoluntary Controlled603154Lyminge CEP SchoolFolkestone & HythePrimaryVoluntary Controlled303155Lympne CEP SchoolFolkestone & HythePrimaryVoluntary Controlled302296Mundella Primary SchoolFolkestone & HythePrimaryCommunity302524Palmarsh Primary SchoolFolkestone & HythePrimaryCommunity202545Sandgate Primary SchoolFolkestone & HythePrimaryCommunity603153Seabrook CEP SchoolFolkestone & HythePrimaryVoluntary Controlled152300Sellindge Primary SchoolFolkestone & HythePrimaryVoluntary Controlled153160Selsted CEP School, FolkestoneFolkestone & HythePrimaryVoluntary Controlled303159St. Peter's CEP School, FolkestoneFolkestone & HythePrimaryVoluntary Controlled153158Stelling Minnis CEP SchoolFolkestone & HythePrimaryVoluntary Controlled15<					<u> </u>	
3146Bodsham CEP SchoolFolkestone & HythePrimaryVoluntary Controlled133137Brookland CEP SchoolFolkestone & HythePrimaryVoluntary Controlled153904Castle Hill Community Primary SchoolFolkestone & HythePrimaryCommunity583902Hythe Bay C of E Primary SchoolFolkestone & HythePrimaryVoluntary Controlled603154Lyminge CEP SchoolFolkestone & HythePrimaryVoluntary Controlled303155Lympne CEP SchoolFolkestone & HythePrimaryVoluntary Controlled302296Mundella Primary SchoolFolkestone & HythePrimaryCommunity302524Palmarsh Primary SchoolFolkestone & HythePrimaryCommunity202545Sandgate Primary SchoolFolkestone & HythePrimaryCommunity603153Seabrook CEP SchoolFolkestone & HythePrimaryVoluntary Controlled153200Sellindge Primary SchoolFolkestone & HythePrimaryVoluntary Controlled153160Selsed CEP School, FolkestoneFolkestone & HythePrimaryVoluntary Controlled153153Stelling Minnis CEP SchoolFolkestone & HythePrimaryVoluntary Controlled153154St. Peter's CEP School, FolkestoneFolkestone & HythePrimaryVoluntary Controlled153158Stelling Minnis CEP SchoolFolkestone & HythePrimaryVoluntary Controlled15<		, ,			•	
3137Brookland CEP SchoolFolkestone & HythePrimaryVoluntary Controlled153904Castle Hill Community Primary SchoolFolkestone & HythePrimaryCommunity583902Hythe Bay C of E Primary SchoolFolkestone & HythePrimaryVoluntary Controlled603154Lyminge CEP SchoolFolkestone & HythePrimaryVoluntary Controlled303155Lympne CEP SchoolFolkestone & HythePrimaryVoluntary Controlled302296Mundella Primary SchoolFolkestone & HythePrimaryCommunity302524Palmarsh Primary SchoolFolkestone & HythePrimaryCommunity202545Sandgate Primary SchoolFolkestone & HythePrimaryCommunity603153Seabrook CEP SchoolFolkestone & HythePrimaryVoluntary Controlled153160Sellindge Primary SchoolFolkestone & HythePrimaryVoluntary Controlled153149St. Martin's CEP School, FolkestoneFolkestone & HythePrimaryVoluntary Controlled153158Stelling Minnis CEP SchoolFolkestone & HythePrimaryVoluntary Controlled153159Stowting CEP SchoolFolkestone & HythePrimaryVoluntary Controlled153282Boughton-under-Blean & Dunkirk Primary SchoolSwalePrimaryVoluntary Controlled302534Bysing Wood Primary SchoolSwalePrimaryCommunity603106 <td< td=""><td></td><td>-</td><td></td><td>-</td><td>-</td><td></td></td<>		-		-	-	
3904 Castle Hill Community Primary School Folkestone & Hythe Primary Community 58 3902 Hythe Bay C of E Primary School Folkestone & Hythe Primary Voluntary Controlled 60 3154 Lyminge CEP School Folkestone & Hythe Primary Voluntary Controlled 30 3155 Lympne CEP School Folkestone & Hythe Primary Voluntary Controlled 30 3156 Lympne CEP School Folkestone & Hythe Primary Voluntary Controlled 30 3157 Lympne CEP School Folkestone & Hythe Primary Voluntary Controlled 30 3158 Lympne CEP School Folkestone & Hythe Primary Community 30 3159 Sabrook CEP School Folkestone & Hythe Primary Community 40 3150 Seabrook CEP School Folkestone & Hythe Primary Voluntary Controlled 45 3150 Selsted CEP School Folkestone & Hythe Primary Voluntary Controlled 45 3150 Selsted CEP School Folkestone Folkestone & Hythe Primary Voluntary Controlled 45 3150 St. Martin's CEP School, Folkestone Folkestone & Hythe Primary Voluntary Controlled 45 3150 St. Peter's CEP School, Folkestone Folkestone & Hythe Primary Voluntary Controlled 45 3150 St. Peter's CEP School Folkestone Folkestone & Hythe Primary Voluntary Controlled 45 3150 Stelling Minnis CEP School Folkestone Folkestone & Hythe Primary Voluntary Controlled 45 3150 Stowting CEP School Folkestone Folkestone & Hythe Primary Voluntary Controlled 45 3150 Stowting CEP School Folkestone Folkestone & Hythe Primary Voluntary Controlled 45 3150 Stowting CEP School Folkestone Folkestone & Hythe Primary Voluntary Controlled 45 3150 Stowting CEP School Folkestone Folkestone & Hythe Primary Voluntary Controlled 45 3150 Stowting CEP School Folkestone Folkestone & Hythe Primary Voluntary Controlled 45 3150 Stowting CEP School Folkestone Folkestone & Hythe Primary Voluntary Controlled 45 3150 Stowting CEP School Folkestone Folkestone & Hythe Primary Voluntary Controlled 45 3150 Stowting CEP School Folkestone Folkestone Folkestone & Hythe Primary Voluntary Controlled 45 3150 Stowting CEP School Folkestone Folkes			-		•	
3902Hythe Bay C of E Primary SchoolFolkestone & HythePrimaryVoluntary Controlled603154Lyminge CEP SchoolFolkestone & HythePrimaryVoluntary Controlled303155Lympne CEP SchoolFolkestone & HythePrimaryVoluntary Controlled302296Mundella Primary SchoolFolkestone & HythePrimaryCommunity302524Palmarsh Primary SchoolFolkestone & HythePrimaryCommunity202545Sandgate Primary SchoolFolkestone & HythePrimaryCommunity603153Seabrook CEP SchoolFolkestone & HythePrimaryVoluntary Controlled152300Sellindge Primary SchoolFolkestone & HythePrimaryCommunity153160Selsted CEP SchoolFolkestone & HythePrimaryVoluntary Controlled153149St. Martin's CEP School, FolkestoneFolkestone & HythePrimaryVoluntary Controlled303150St. Peter's CEP School, FolkestoneFolkestone & HythePrimaryVoluntary Controlled153153Stelling Minnis CEP SchoolFolkestone & HythePrimaryVoluntary Controlled153150St. Peter's CEP SchoolFolkestone & HythePrimaryVoluntary Controlled153159Stowting CEP SchoolFolkestone & HythePrimaryVoluntary Controlled153282Boughton-under-Blean & Dunkirk Primary SchoolSwalePrimaryCommunity602534 <td></td> <td></td> <td></td> <td></td> <td>· · · · · · · · · · · · · · · · · · ·</td> <td></td>					· · · · · · · · · · · · · · · · · · ·	
3154 Lyminge CEP School Folkestone & Hythe Primary Voluntary Controlled 30 3155 Lympne CEP School Folkestone & Hythe Primary Voluntary Controlled 30 30 30 30 30 30 30 3		, ,		-	<u> </u>	
3155 Lympne CEP School Folkestone & Hythe Primary Voluntary Controlled 30						
2296Mundella Primary SchoolFolkestone & HythePrimaryCommunity302524Palmarsh Primary SchoolFolkestone & HythePrimaryCommunity202545Sandgate Primary SchoolFolkestone & HythePrimaryCommunity603153Seabrook CEP SchoolFolkestone & HythePrimaryVoluntary Controlled152300Sellindge Primary SchoolFolkestone & HythePrimaryCommunity153160Selsted CEP SchoolFolkestone & HythePrimaryVoluntary Controlled153149St. Martin's CEP School, FolkestoneFolkestone & HythePrimaryVoluntary Controlled303150St. Peter's CEP School, FolkestoneFolkestone & HythePrimaryVoluntary Controlled153158Stelling Minnis CEP SchoolFolkestone & HythePrimaryVoluntary Controlled153159Stowting CEP SchoolFolkestone & HythePrimaryVoluntary Controlled153282Boughton-under-Blean & Dunkirk Primary SchoolSwalePrimaryVoluntary Controlled302534Bysing Wood Primary SchoolSwalePrimaryCommunity602254Canterbury Road Primary SchoolSwalePrimaryCommunity603106Eastchurch CEP SchoolSwalePrimaryVoluntary Controlled60		, ,			· · · · · · · · · · · · · · · · · · ·	
2296Mundella Primary SchoolFolkestone & HythePrimaryCommunity302524Palmarsh Primary SchoolFolkestone & HythePrimaryCommunity202545Sandgate Primary SchoolFolkestone & HythePrimaryCommunity603153Seabrook CEP SchoolFolkestone & HythePrimaryVoluntary Controlled152300Sellindge Primary SchoolFolkestone & HythePrimaryCommunity153160Selsted CEP SchoolFolkestone & HythePrimaryVoluntary Controlled153149St. Martin's CEP School, FolkestoneFolkestone & HythePrimaryVoluntary Controlled303150St. Peter's CEP School, FolkestoneFolkestone & HythePrimaryVoluntary Controlled153158Stelling Minnis CEP SchoolFolkestone & HythePrimaryVoluntary Controlled153159Stowting CEP SchoolFolkestone & HythePrimaryVoluntary Controlled153282Boughton-under-Blean & Dunkirk Primary SchoolSwalePrimaryVoluntary Controlled302534Bysing Wood Primary SchoolSwalePrimaryCommunity602254Canterbury Road Primary SchoolSwalePrimaryCommunity603106Eastchurch CEP SchoolSwalePrimaryVoluntary Controlled60	3155			Primary	Voluntary Controlled	30
2545Sandgate Primary SchoolFolkestone & HythePrimaryCommunity603153Seabrook CEP SchoolFolkestone & HythePrimaryVoluntary Controlled152300Sellindge Primary SchoolFolkestone & HythePrimaryCommunity153160Selsted CEP SchoolFolkestone & HythePrimaryVoluntary Controlled153149St. Martin's CEP School, FolkestoneFolkestone & HythePrimaryVoluntary Controlled303150St. Peter's CEP School, FolkestoneFolkestone & HythePrimaryVoluntary Controlled153158Stelling Minnis CEP SchoolFolkestone & HythePrimaryVoluntary Controlled153159Stowting CEP SchoolFolkestone & HythePrimaryVoluntary Controlled153282Boughton-under-Blean & Dunkirk Primary SchoolSwalePrimaryVoluntary Controlled302534Bysing Wood Primary SchoolSwalePrimaryCommunity602254Canterbury Road Primary SchoolSwalePrimaryCommunity603106Eastchurch CEP SchoolSwalePrimaryVoluntary Controlled60	2296	Mundella Primary School		Primary	-	30
2545Sandgate Primary SchoolFolkestone & HythePrimaryCommunity603153Seabrook CEP SchoolFolkestone & HythePrimaryVoluntary Controlled152300Sellindge Primary SchoolFolkestone & HythePrimaryCommunity153160Selsted CEP SchoolFolkestone & HythePrimaryVoluntary Controlled153149St. Martin's CEP School, FolkestoneFolkestone & HythePrimaryVoluntary Controlled303150St. Peter's CEP School, FolkestoneFolkestone & HythePrimaryVoluntary Controlled153158Stelling Minnis CEP SchoolFolkestone & HythePrimaryVoluntary Controlled153159Stowting CEP SchoolFolkestone & HythePrimaryVoluntary Controlled153282Boughton-under-Blean & Dunkirk Primary SchoolSwalePrimaryVoluntary Controlled302534Bysing Wood Primary SchoolSwalePrimaryCommunity602254Canterbury Road Primary SchoolSwalePrimaryCommunity603106Eastchurch CEP SchoolSwalePrimaryVoluntary Controlled60	2524	į	Folkestone & Hythe		-	20
3153 Seabrook CEP School Folkestone & Hythe Primary Voluntary Controlled 15 2300 Sellindge Primary School Folkestone & Hythe Primary Community 15 3160 Selsted CEP School Folkestone & Hythe Primary Voluntary Controlled 15 3149 St. Martin's CEP School, Folkestone Folkestone & Hythe Primary Voluntary Controlled 30 3150 St. Peter's CEP School, Folkestone Folkestone & Hythe Primary Voluntary Controlled 15 3158 Stelling Minnis CEP School Folkestone & Hythe Primary Voluntary Controlled 15 3159 Stowting CEP School Folkestone & Hythe Primary Voluntary Controlled 15 3282 Boughton-under-Blean & Dunkirk Primary School Swale Primary Community 60 2254 Canterbury Road Primary School Swale Primary Community 30 2228 Davington Primary School Swale Primary Voluntary Controlled 60 3106 Eastchurch CEP School Swale Primary Voluntary Controlled 60			Folkestone & Hythe		· · · · · · · · · · · · · · · · · · ·	60
2300Sellindge Primary SchoolFolkestone & HythePrimaryCommunity153160Selsted CEP SchoolFolkestone & HythePrimaryVoluntary Controlled153149St. Martin's CEP School, FolkestoneFolkestone & HythePrimaryVoluntary Controlled303150St. Peter's CEP School, FolkestoneFolkestone & HythePrimaryVoluntary Controlled153158Stelling Minnis CEP SchoolFolkestone & HythePrimaryVoluntary Controlled153159Stowting CEP SchoolFolkestone & HythePrimaryVoluntary Controlled153282Boughton-under-Blean & Dunkirk Primary SchoolSwalePrimaryVoluntary Controlled302534Bysing Wood Primary SchoolSwalePrimaryCommunity602254Canterbury Road Primary SchoolSwalePrimaryCommunity302228Davington Primary SchoolSwalePrimaryCommunity603106Eastchurch CEP SchoolSwalePrimaryVoluntary Controlled60		j			<u> </u>	
3160Selsted CEP SchoolFolkestone & HythePrimaryVoluntary Controlled153149St. Martin's CEP School, FolkestoneFolkestone & HythePrimaryVoluntary Controlled303150St. Peter's CEP School, FolkestoneFolkestone & HythePrimaryVoluntary Controlled153158Stelling Minnis CEP SchoolFolkestone & HythePrimaryVoluntary Controlled153159Stowting CEP SchoolFolkestone & HythePrimaryVoluntary Controlled153282Boughton-under-Blean & Dunkirk Primary SchoolSwalePrimaryVoluntary Controlled302534Bysing Wood Primary SchoolSwalePrimaryCommunity602254Canterbury Road Primary SchoolSwalePrimaryCommunity302228Davington Primary SchoolSwalePrimaryCommunity603106Eastchurch CEP SchoolSwalePrimaryVoluntary Controlled60					<u> </u>	
3149St. Martin's CEP School, FolkestoneFolkestone & HythePrimaryVoluntary Controlled303150St. Peter's CEP School, FolkestoneFolkestone & HythePrimaryVoluntary Controlled153158Stelling Minnis CEP SchoolFolkestone & HythePrimaryVoluntary Controlled153159Stowting CEP SchoolFolkestone & HythePrimaryVoluntary Controlled153282Boughton-under-Blean & Dunkirk Primary SchoolSwalePrimaryVoluntary Controlled302534Bysing Wood Primary SchoolSwalePrimaryCommunity602254Canterbury Road Primary SchoolSwalePrimaryCommunity302228Davington Primary SchoolSwalePrimaryCommunity603106Eastchurch CEP SchoolSwalePrimaryVoluntary Controlled60		i		-	· · · · · · · · · · · · · · · · · · ·	
3150St. Peter's CEP School, FolkestoneFolkestone & HythePrimaryVoluntary Controlled153158Stelling Minnis CEP SchoolFolkestone & HythePrimaryVoluntary Controlled153159Stowting CEP SchoolFolkestone & HythePrimaryVoluntary Controlled153282Boughton-under-Blean & Dunkirk Primary SchoolSwalePrimaryVoluntary Controlled302534Bysing Wood Primary SchoolSwalePrimaryCommunity602254Canterbury Road Primary SchoolSwalePrimaryCommunity302228Davington Primary SchoolSwalePrimaryCommunity603106Eastchurch CEP SchoolSwalePrimaryVoluntary Controlled60					· · · · · · · · · · · · · · · · · · ·	
3158Stelling Minnis CEP SchoolFolkestone & HythePrimaryVoluntary Controlled153159Stowting CEP SchoolFolkestone & HythePrimaryVoluntary Controlled153282Boughton-under-Blean & Dunkirk Primary SchoolSwalePrimaryVoluntary Controlled302534Bysing Wood Primary SchoolSwalePrimaryCommunity602254Canterbury Road Primary SchoolSwalePrimaryCommunity302228Davington Primary SchoolSwalePrimaryCommunity603106Eastchurch CEP SchoolSwalePrimaryVoluntary Controlled60					· · · · · · · · · · · · · · · · · · ·	
3159Stowting CEP SchoolFolkestone & HythePrimaryVoluntary Controlled153282Boughton-under-Blean & Dunkirk Primary SchoolSwalePrimaryVoluntary Controlled302534Bysing Wood Primary SchoolSwalePrimaryCommunity602254Canterbury Road Primary SchoolSwalePrimaryCommunity302228Davington Primary SchoolSwalePrimaryCommunity603106Eastchurch CEP SchoolSwalePrimaryVoluntary Controlled60					· · · · · · · · · · · · · · · · · · ·	
3282Boughton-under-Blean & Dunkirk Primary SchoolSwalePrimaryVoluntary Controlled302534Bysing Wood Primary SchoolSwalePrimaryCommunity602254Canterbury Road Primary SchoolSwalePrimaryCommunity302228Davington Primary SchoolSwalePrimaryCommunity603106Eastchurch CEP SchoolSwalePrimaryVoluntary Controlled60		-			· · · · · · · · · · · · · · · · · · ·	
2534Bysing Wood Primary SchoolSwalePrimaryCommunity602254Canterbury Road Primary SchoolSwalePrimaryCommunity302228Davington Primary SchoolSwalePrimaryCommunity603106Eastchurch CEP SchoolSwalePrimaryVoluntary Controlled60		Boughton-under-Blean & Dunkirk Primary	-			
2254Canterbury Road Primary SchoolSwalePrimaryCommunity302228Davington Primary SchoolSwalePrimaryCommunity603106Eastchurch CEP SchoolSwalePrimaryVoluntary Controlled60	2534		Swale	Primary	Community	60
2228Davington Primary SchoolSwalePrimaryCommunity603106Eastchurch CEP SchoolSwalePrimaryVoluntary Controlled60	-			-	· · · · · · · · · · · · · · · · · · ·	
3106 Eastchurch CEP School Swale Primary Voluntary Controlled 60	-			-	•	
				-	•	_
2226 Fastling Primary School Swale Frimary Community 10					-	
				-	•	
2227 Ethelbert Road Primary School Swale Primary Community 30	2221	Ethelbert Road Primary School	Swale	Primary	Community	30

3109	Hernhill CEP School	Swale	Primary	Voluntary Controlled	30
2629	Holywell Primary School Upchurch	Swale	Primary	Community	30
2231	Lower Halstow School	Swale	Primary	Community	30
3111	Newington CEP School	Swale	Primary	Voluntary Controlled	30
3108	Ospringe CEP School	Swale	Primary	Voluntary Controlled	30
2237	Queenborough Primary School	Swale	Primary	Community	60
2239	Rodmersham School	Swale	Primary	Community	10
2245	Rose Street School	Swale	Primary	Community	60
2074	Sunny Bank Primary School	Swale	Primary	Community	45
3117	Teynham Parochial CEP School	Swale	Primary	Voluntary Controlled	30
2434	West Minster Primary School	Swale	Primary	Community	90
3178	Birchington CEP School	Thanet	Primary	Voluntary Controlled	90
2329	Callis Grange Nursery & Infant School	Thanet	Infant	Community	90
2340	Ellington Infant School	Thanet	Infant	Community	90
3917	Garlinge Primary School	Thanet	Primary	Community	120
	Holy Trinity & St. John's CEP School,				
3179	Margate	Thanet	Primary	Voluntary Controlled	60
3182	Minster CEP School	Thanet	Primary	Voluntary Controlled	60
3183	Monkton CEP School	Thanet	Primary	Voluntary Controlled	15
3918	Newington Community Primary School and Nursery	Thanet	Primary	Community	90
2672	Palm Bay Primary School	Thanet	Primary	Community	60
2345	Priory Infant School	Thanet	Infant	Community	60
2337	St. Crispin's Community Primary Infant School	Thanet	Infant	Community	90
2328	St. Mildred's Primary Infant School	Thanet	Infant	Community	90
3186	St. Nicholas at Wade CEP School	Thanet	Primary	Voluntary Controlled	30
3181	St. Saviour's CEJ School	Thanet	Junior	Voluntary Controlled	96
2514	Brookfield Infant School	Tonbridge & Malling	Infant	Community	60
5223	Brookfield Junior School, Larkfield	Tonbridge & Malling	Junior	Community	64
3062	Burham CEP School	Tonbridge & Malling	Primary	Voluntary Controlled	28
2661	Cage Green Primary School	Tonbridge & Malling	Primary	Community	60
2065	Discovery School, The	Tonbridge & Malling	Primary	Community	90
2164	East Peckham Primary School	Tonbridge & Malling	Primary	Community	30
2132	Hadlow School	Tonbridge & Malling	Primary	Community	30
3033	Hildenborough CEP School	Tonbridge & Malling	Primary	Voluntary Controlled	30
2167	Ightham Primary School	Tonbridge & Malling	Primary	Community	30
2680	Kings Hill School	Tonbridge & Malling	Primary	Community	60
2662	Long Mead Community Primary School***	Tonbridge & Malling	Primary	Community	30
2562	Lunsford Primary School	Tonbridge & Malling	Primary	Community	30
2185	Mereworth Community Primary School	Tonbridge & Malling	Primary	Community	30
2187	Offham Primary School	Tonbridge & Malling	Primary	Community	30
2188	Plaxtol Primary School	Tonbridge & Malling	Primary	Community	15
2189	Ryarsh Primary School	Tonbridge & Malling	Primary	Community	30
2190	Shipbourne School	Tonbridge & Malling	Primary	Community	8
2155	Slade Primary School	Tonbridge & Malling	Primary	Community	60
3089	St. George's CEP School	Tonbridge & Malling	Primary	Voluntary Controlled	30
2191	St. Katherine's School	Tonbridge & Malling	Primary	Community	90
3057	St. Peter's CEP School	Tonbridge & Malling	Primary	Voluntary Controlled	24
2539	Stocks Green Primary School	Tonbridge & Malling	Primary	Community	30
2156	Sussex Road Community Primary School	Tonbridge & Malling	Primary	Community	60
3082	Trottiscliffe CEP School	Tonbridge & Malling	Primary	Voluntary Controlled	12
2530	Tunbury Primary School	Tonbridge & Malling	Primary	Community	90
2079	Woodlands Primary School	Tonbridge & Malling	Primary	Community	90
3088	Wouldham, All Saint's CEP School	Tonbridge & Malling	Primary	Voluntary Controlled	60
3022	Benenden CEP School	Tunbridge Wells	Primary	Voluntary Controlled	30
	•				

3023	Bidborough CEP School	Tunbridge Wells	Primary	Voluntary Controlled	30
2490	Bishops Down Primary School	Tunbridge Wells	Primary	Community	30
2651	Broadwater Primary School	Tunbridge Wells	Primary	Community	30
2128	Capel Primary School	Tunbridge Wells	Primary	Community	30
2465	Claremont Primary School	Tunbridge Wells	Primary	Community	60
3027	Cranbrook CEP School	Tunbridge Wells	Primary	Voluntary Controlled	30
3198	Frittenden CEP School	Tunbridge Wells	Primary	Voluntary Controlled	15
3029	Goudhurst & Kilndown CEP School	Tunbridge Wells	Primary	Voluntary Controlled	30
3032	Hawkhurst CEP School	Tunbridge Wells	Primary	Voluntary Controlled	30
2135	Horsmonden Primary School	Tunbridge Wells	Primary	Community	30
3034	Lamberhurst St. Mary's CEP School	Tunbridge Wells	Primary	Voluntary Controlled	30
2482	Langton Green Primary School	Tunbridge Wells	Primary	Community	60
2127	Paddock Wood Primary School	Tunbridge Wells	Primary	Community	90
2139	Pembury School	Tunbridge Wells	Primary	Community	60
2142	Sandhurst Primary School	Tunbridge Wells	Primary	Community	30
3297	Southborough CEP School	Tunbridge Wells	Primary	Voluntary Controlled	90
3049	St. James' CEJ School	Tunbridge Wells	Junior	Voluntary Controlled	90
3050	St. John's CEP School	Tunbridge Wells	Primary	Voluntary Controlled	90
3052	St. Mark's CEP School	Tunbridge Wells	Primary	Voluntary Controlled	60
3294	St. Matthew's High Brooms CEP School	Tunbridge Wells	Primary	Voluntary Controlled	60
3053	St. Peter's CEP School	Tunbridge Wells	Primary	Voluntary Controlled	20

^{***} Please note at time of going to consultation these schools are awaiting an academy order

Appendix 2C (3)

Determined Statutory Consultation Area

Kent County Council is required to define "relevant areas" within which the admissions authorities of all maintained schools must conduct their annual statutory consultation. The relevant statutory consultation areas are those included within a 3-mile radius of the primary school concerned. However, because the consultation is distributed across all Kent Admissions Authorities via the Kent County Council Website, admissions authorities and parents outside of the relevant areas are also able to view arrangements. If respondents are located outside of the 3-mile radius of the Primary school in question Kent County Council may chose not to have regard to the comments.