Kent and Medway Economic Strategy

Draft Outline Strategic Framework – Version 2

Cabinet 23 June 2022





Introduction

- In autumn 2021, Kent and Medway Leaders decided to progress a new **Kent and Medway Economic Strategy.** This will replace the Economic Renewal and Resilience Plan prepared in summer 2020 to support recovery from the Covid-19 pandemic, taking a longer-term view to 2030 and identifying county's shared priorities for sustainable economic growth.
- It is anticipated that the new Economic Strategy ought to provide a basis for joint working between Kent County Council. Medway Council and the Kent Districts, as well as with the business community, and it is expected that the Strategy will eventually be endorsed by Kent and Medway Economic Partnership (KMEP) as well as by the Kent and Medway Leaders. It should also help to support discussions with Government, in relation to future investment opportunities and potential devolutionary asks associated with a 'county deal' or similar arrangements.
- This pack presents the draft structure for the Economic Strategy, within which priorities can be identified. It sets out a 'logic chain' for the development of the Strategy; works through a 'SWOT' analysis of the county's economy to identify a series of high-level overarching objectives, and translates these into a number of county-wide ambitions within which more granular actions can be taken forward. It also sets out the next steps in taking the structure forward and translating it into a draft Strategy.
- The Strategic Framework was considered by the Growth, Economic Development and Communities Cabinet Committee on 10 May, and subsequently by the sub-county partnerships in East Kent, West Kent and Greater North Kent. This version incorporates the comments made in these fora.

The starting point: Some key parameters...

- The overall approach to the Economic Strategy is set out in a Scoping Report considered by Leaders in the autumn. This set out some **principles** on which the Strategy should be based. These are:
 - Shared ownership: Jointly 'owned' by the Kent and Medway Leaders and endorsed by KMEP.
 - Based on evidence: Line of sight between the evidence and the policies and actions that it sets out.
 - Looking to 2030
 - An 'economic strategy', rather than a 'community plan': The 'economy' is a broad concept (it is not just about 'business growth' for example), but the Strategy isn't intended to be an all-embracing 'Vision for Kent' type of document
 - Links to impact: Ambitious and aspirational, but avoiding 'asks' and proposals that are unlikely to have a credible business case
- **The Strategy must also align with** *Framing Kent's Future*, the KCC's Strategic Statement adopted in May. It should also be consistent with other linked strategy work currently underway (including the Infrastructure Proposition, the Kent Environment Strategy and the new Local Transport Plan)

What it is...

- A partnership strategy
- An overall framework that partners can get behind
- Medium-to-long term (so recognising that policies and programmes will change over time and new ideas and investments will come forward)
- Covering the whole of Kent and Medway
- Helping to strengthen the 'case for Kent and Medway' in the context of future Government investment

What it isn't...

- A 'KCC' strategy (although KCC is a leading partner)
- A detailed action plan (although it should set the context for action, and an action plan could follow)
- A funding bid (although it should inform funding proposals)
- Mandated by Government (although we would be sensible to recognise the direction of Government policy)

The starting point: The UK policy context

- The **Levelling Up White** Paper, published earlier in the year, provides important strategic context, given that it will 'set the tone' for the Government's approach to sub-national economic development over the next few years. Key points to note include:
 - The breadth of the concept of 'levelling up': making the links between productivity, pay and employment; health and wellbeing outcomes; and 'community pride' and sense of place are important.
 - > Emphasis on reducing spatial disparities (locally as well as regionally)
 - Some risks to Kent, given the focus on increasing the relative balance of investment towards the North
 - Alignment of time horizon (with the White Paper also setting missions with an outlook to 2030)
 - County geographies are likely to be important as the next phase of devolution progresses – and there is clearer guidance regarding the nature of devolutionary opportunities that might be available.
- However, the consensus in consultation to date is that while the Levelling Up White Paper is an important part of the context, the Strategy should be **distinctive** to Kent and Medway and **flexible** to changing Government priorities.

5

The Levelling Up White Paper sets out four key objectives (set out below), supported by 12 missions:

Boost productivity, pay, jobs and living standard by growing the private sector, especially in places where they are lagging

Spread opportunities and improve public services, especially in those places where they are weakest

Restore a sense of community, local pride and belonging, especially in those places where they have been lost

Empower local leaders and communities, especially in those places lacking local agency

An initial analysis of the implications of the White Paper for the Economic Strategy is set out in a separate pack

Developing the Strategy: A logic sequence

Issues	Objectives	Key ambitions	Actions
What is the context in which the Strategy is being developed?	What do we want the county's economy to be (more) like)?	Where should our areas of focus be?	What do we need to do?
Economic context (UK, London & SE and Kent & Medway) Population and demographics Environmental change and net zero Impact of technology Policy (existing strategy base and UK policy landscape)	What do we want to maintain, accelerate or change, and why? (recognising that much of what happens in the economy is unplanned, 'path dependent' and subject to multiple drivers	Where do we need a concerted focus – <i>at</i> <i>county-wide level</i> – to achieve our objectives, over the next decade?	What is our 'collective' framework for bringing forward actions to deliver against the identified Ambitions (NB – this obviously has governance implications which may take longer to work through)



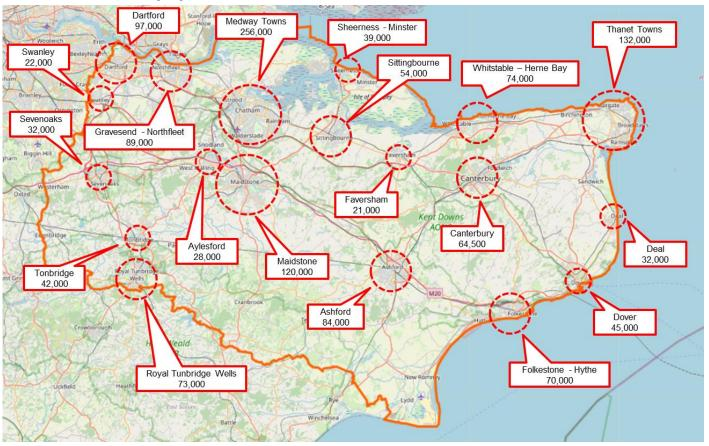
Kent and Medway's economy: Some headlines from the evidence

A 'polycentric' and diverse economy...

- The county is 'polycentric': while Medway is the largest single urban area, Kent and Medway is characterised by a network of medium-sized towns, smaller settlements and an extensive rural area, with no single place dominating or acting as a central 'focal point' for regional services. This is also reflected in the county's historic industrial structure.
- The consequence is that the county's asset base is decentralised and travel patterns (within a relatively densely populated area overall) are complex. It also means that Kent and Medway averages mask substantial local variation (in terms of growth capacity, sectoral balance, relative deprivation, and so on) and this is in itself an important characteristic of the county)
- 'Outward-facing' links are important especially to London, and reflected in linear road and rail patterns – and in Kent's international gateway role.

8

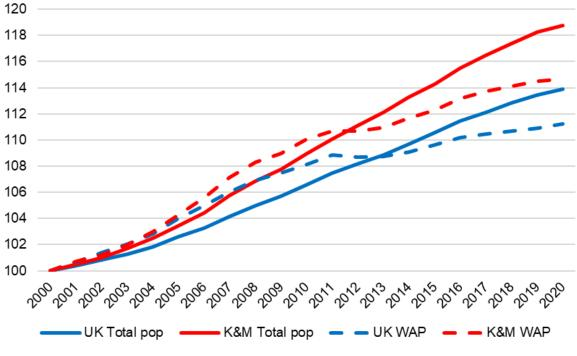
Settlements with population of over 20,000



Source: ONS Mid Year Population Estimates for Built Up Areas and Subdivisions, 2020. Some contiguous urban areas are merged in the analysis. Combined settlements of 20,000 pop. minimum

... with rapid population and workforce growth

- Kent and Medway had a population of around 1.87 million in 2020. For comparison, that makes the county roughly the size of Northern Ireland, and a little larger than neighbouring Essex, Thurrock and Southend.
- Kent and Medway's population has grown rapidly in recent years, increasing by 295,000 between 2000 and 2020 (equivalent to an additional city the size of Medway). This level of growth equates to a 19% increase in the county's population, compared with around 14% nationally.
- The 'working age' population has grown more slowly, reflecting a steadily ageing population – although it is worth noting that the concept of 'working age' (defined as people aged between 16 and 64) is becoming more fluid as people expect to work for longer, and more flexibly. However, the working age population also grew at a faster rate in Kent and Medway than the national average (with growth of 15%, compared with 11% across the UK).
- Around 61% of the population are of 'working age' (slightly below the UK average). Across the county, this varies from 57% in Thanet to 64% in Canterbury.



Index of population growth (2000 = 100)

Source: ONS Mid Year Population Estimates

... forecast to continue into the future

100

- Looking ahead to the next 20 years, ONS projections anticipate strong continued population growth of around 13% between 2018-30 (compared with around 9% growth nationally).
- Over the same period, the working age population is also expected to grow, by around 6% (double the UK rate of increase). The consequence is that the county's share of the national working age population is rising steadily over time, from around 2.6% in 2000, to 3.3% by 2040.
- Independent of the national ONS projections, Kent County Council prepares population forecasts which take into account the impact of planned housing growth. These 'housing-led' forecasts anticipate substantially higher population growth:

Comparison of population projections				
	2010	2020	2039	Change
	2019	2029		2019-39
ONS	1,860,000	1,982,000	2,070,000	11%
KCC	1,860,000	2,074,000	2,221,000	19%

114 112 110 108 106 104 102

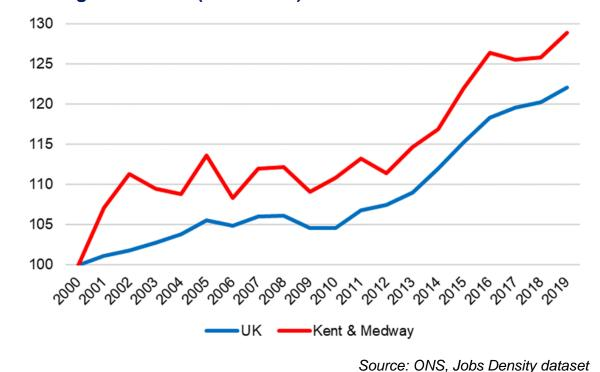
Index of projected population growth (2018 = 100)

Source: ONS Population projections (based on 2018 estimates) **Key issue for strategy:** Securing the connectivity and community infrastructure needed to support sustained growth over time

UK Total pop – K&M Total pop – – UK WAP – – K&M WAP

We have a strong record in job creation...

- In 2019, there were **880,000 jobs** in Kent and Medway an increase of 82,000, or 10%, in the five years since 2014.
- Jobs growth has been consistently stronger in Kent and Medway than the rest of the UK over the past twenty years, reflecting relatively rapid population growth. Following the 2009 recession, jobs growth accelerated rapidly to 2016, although (in line with the national picture) slowed somewhat in the years leading up to the pandemic.
- The **job density** (the number of jobs per working age resident) has also increased over time. However, it is lower than the national average (at 0.78, compared with 0.87 in the UK overall). Some of this is accounted for by out-commuting, although the county's overall jobs density is substantially lower than in some counties on the edge of London.
- Unemployment is relatively low, with a 'claimant count' of 3.7% of residents aged 16-64 (below the UK average of 4%), and employers report challenges in filling vacancies but workforce participation has fallen following the pandemic.



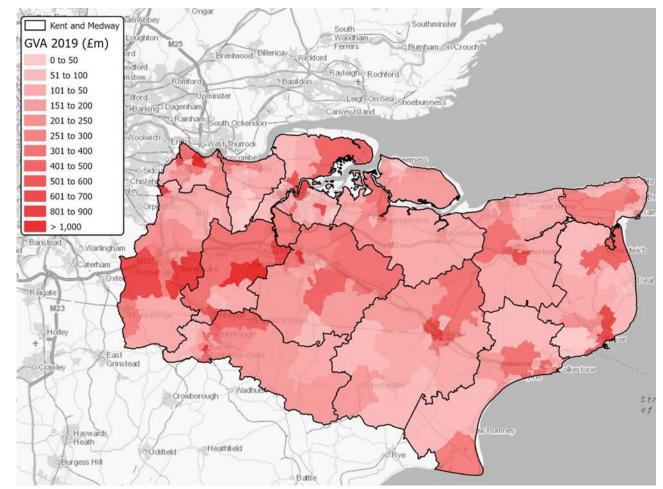
Key issue for strategy: Enabling more people to enter the workforce and progress in work, as the labour market tightens

Jobs growth index (2000 = 100)

... and a relatively large, distributed economy

- Economic output (measured in gross value added) in Kent and Medway was around £44.2 billion in 2019, equivalent to about 2.3% of national output. Over the past twenty years, output has grown more slowly than in the UK overall, despite fast population growth – although if London is taken out of the equation, the growth rate is in line with the national average
- The distribution of output across Kent and Medway is relatively dispersed, although with a somewhat higher concentration in key locations in the west of the county. In 2019, the two largest concentrations of GVA were around the major business parks at Crossways (near the M25 at Dartford) and Kings Hill. The areas surrounding the town centres at Maidstone, Tunbridge Wells, Sevenoaks and Ashford also generated substantial output, along with Chatham Maritime, Sandwich/ Discovery Park and the area including the Port of Dover.

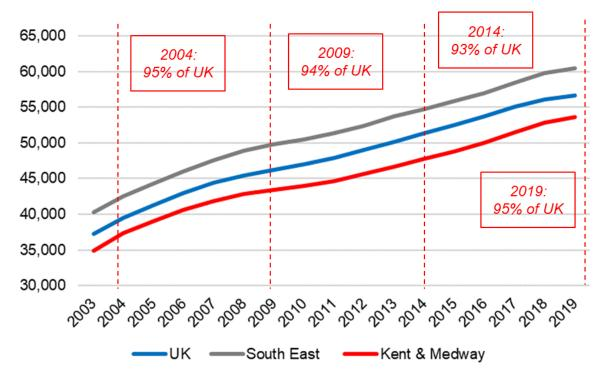
Local concentrations of output (GVA, £, 2019)



Source: ONS, Experimental Sub-national GVA, 2019 data (December 2021)

There should be scope to increase productivity...

- **Productivity is the main driver of economic growth and prosperity**: essentially, increased productivity (more output per hour or per job) drives salary growth and tax take. Increasing productivity is therefore a key policy goal, especially in the context of generally weak UK productivity growth (relative to historical and international comparators) over recent years.
- Kent and Medway's GVA per filled job (a conventional measure of productivity) was around £53,600 in 2019. This equates to around 95% of the UK average, with a somewhat wider gap with the rest of the South East.
- This 'productivity gap' has remained broadly constant over time. Following the 2009 recession, the gap widened somewhat, although has closed slightly more recently.
- National productivity data is skewed by London and few 'high-productivity' outliers such as the Thames Valley. This means that most regions are 'below UK average' and Kent is in the middle of the pack. But there should still be scope to increase productivity over time.



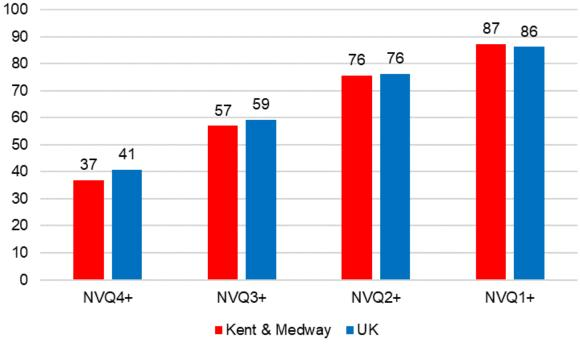
GVA per filled job (£), 2002-19

Source: ONS, Nominal (smoothed) GVA (B) per filled job by ITL2 region

... especially through skills investment

- Workforce qualifications in Kent and Medway lag behind the rest of the UK at intermediate and higher qualification levels. At Level 2, attainment levels are comparable, but at Level 3, there is a two percentage point gap, widening to four percentage points at Level 4. The percentage of the workforce qualified to both Levels 3 and 4 is lower than the UK rate in nine of Kent and Medway's 13 local authority areas (with especially low rates in Swale and Thanet).
- In 2020, around 69,000 people of 'working age' had no formal qualifications (5.5%, somewhat better than the UK average of 6.4%), and a further 121,000 were only qualified to Level 1.
- However, there has been steady and consistent improvement over time: In 2004, around 13% of the working age population had no formal qualifications, a figure which had fallen to around 6% by 2020. The share of the 16-64 population qualified to NVQ4+ also almost doubled over the same period.

% of 16-64 population qualified to NVQ1-4+, 2020



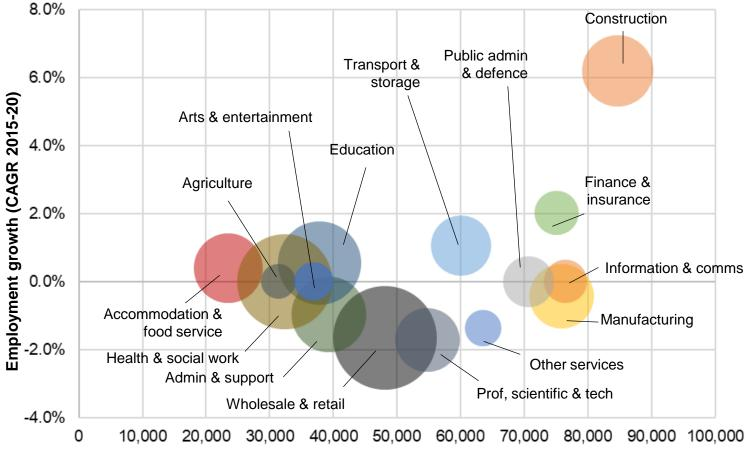
Source: ONS, Annual Population Survey

Key issue for strategy: Increasing skills at all levels, as a route to increased productivity and better individual outcomes

We have a diverse sectoral base...

- Within a largely SME-based economy, construction (substantially 'over-represented' in Kent & Medway) has seen rapid employment growth and is relatively productive, with relatively high productivity in manufacturing, finance and information & communications.
- But while productivity varies significantly *between* sectors, there is scope for productivity gain across the board: incremental productivity gains in large employment sectors such as accommodation and food service are important, as well as success in attracting firms at the 'leading edge'.

Source: ONS, BRES, GVA chained volume measure. Productivity estimated by SQW based on GVA per employee job. Utilities are also highly productive (beyond the scale of the chart) although are small employers.



Sector employment and productivity (bubble size = total employee jobs

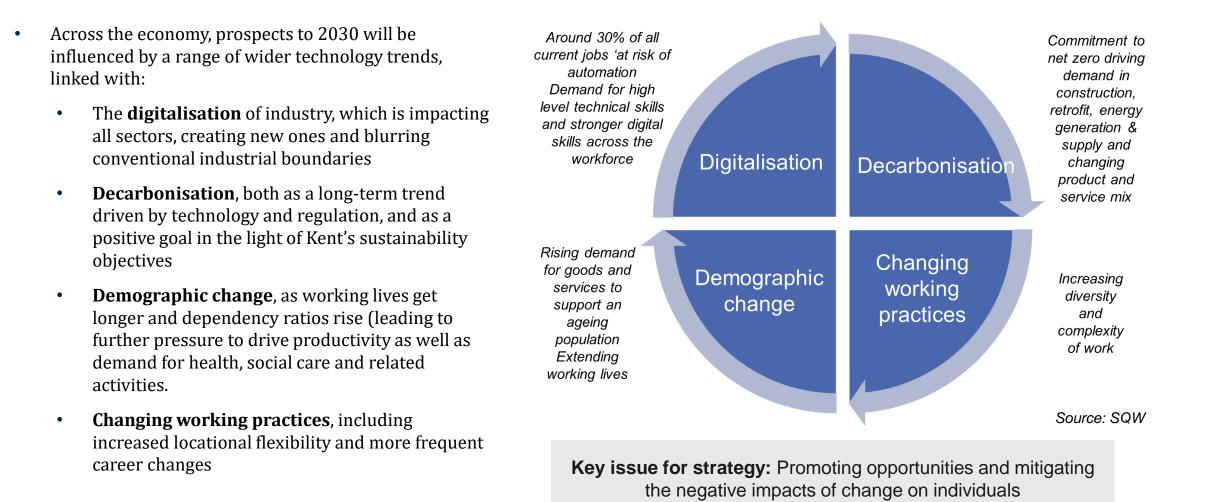
Productivity (£ per employee job, 2019)

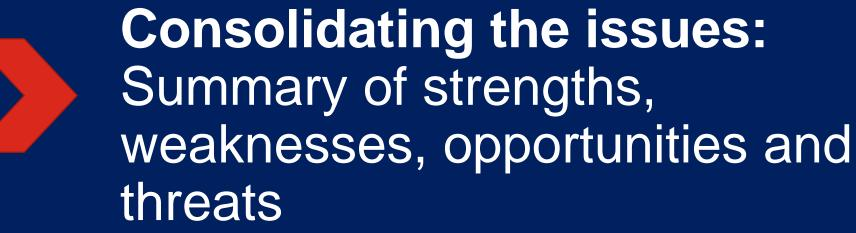
... and some distinctive capabilities

• 'Standard' sectoral data tells us about the current composition of the economy, but it doesn't necessarily tell us about future opportunities, some of which are in relatively small sectors in terms of overall employment numbers, or which are simply not captured adequately in the 'standard' data. Key capabilities include:

Life sciences and health innovation	Distinctive strengths in life sciences, especially concentrated at Discovery Park and underpinned by growing university bioscience and medicine offer. Opportunities for wider innovation through population growth and the use of health data	
Manufacturing and engineering	Largely SME-based manufacturing sector which has been resilient in recent years. Some significant concentrations (e.g., Swale), recent investment in engineering skills and research infrastructure, and major planned new investments (for example, Brompton at Ashford)	
'Low carbon' technologies	A wide range of capabilities, rather than a defined 'sector', but including opportunities for low carbon construction (linked with the size of the sector in Kent and the extensive development programme) and opportunities for energy generation (e.g., the hydrogen potential in the Thames Estuary)	
Food and drink and agritech	'Agriculture' is a small employer, but the wider food and drink sector is extensive and strongly linked with the Kent 'brand'. Key R&D asset at NIAB-EMR, recently reinforced through industry collaboration via Growing Kent & Medway	
Creative industries	Broad category of activity that extends beyond a narrow 'arts and culture' definition (although includes it) and contributes to Kent's visitor economy offer as well as the creative exploitation of digital technologies.	

In the context of wider technology trends...





Issues: Introduction

- Building on the evidence base, the following pages summarises the county's economic strengths and weaknesses and the opportunities and threats that it faces.
- Many of these are shared with other parts of the UK: Kent and Medway has a large and diverse economy which is highly
 integrated into the rest of the Greater South East, and some major opportunities and threats (for example associated
 with decarbonisation and new technology) are universal and will impact all regions. On many indicators, Kent and
 Medway also performs around the UK average, even if that masks substantial local diversity. But some assets are more
 locally distinctive, and the combination of local characteristics will determine the way in which the county is able to
 respond.
- The next few pages work through each of the identified strengths, weaknesses, opportunities and threats to set out the nature of these, where they are locally distinctive and specific and their relevance for the development of the Strategy.

Issues: Strengths

Strength	Is this strength specific and distinctive to Kent and Medway?
Diverse, growing and resilient business base	Partly. Kent and Medway's business profile is strongly oriented to small and medium enterprises (although this is true of the UK as a whole, and Kent's profile is not dissimilar to the national average) But the SME stock is growing; general population growth drives opportunities for expansion.
Some major concentrations of economic activity	Partly. Linked with Kent's polycentricity, these are dispersed across the county (with business parks such as Crossways and Kings Hill especially significant). The pattern of activity (polycentric and complex) is more distinctive than the overall scale.
Strong record of job creation and increasing economic activity	Partly. The UK generally has a good record of job creation in recent years, although Kent's job numbers have expanded at a faster rate than in the UK overall.
Proximity to London and the wider employment and business opportunities of the Greater South East	Partly. The whole of the Greater South East has strong connections with London, and counties to the west are (on average) better connected and integrated. But London and the GSE is an important commuter destination and market for local services, and parts of Kent have some cost advantages over other parts of the wider region.
Recent and current infrastructure investment	Yes, in terms of the specifics – e.g. High Speed 1 as a nationally-significant infrastructure investment (substantially removing the historic deficit in rail connectivity, and although now well established, leading to further investment (e.,g Thanet Parkway)
Natural and built environmental quality and 'quality of life' offer	Yes, in terms of the specifics (AONB, coast and heritage assets) and the wider cultural offer, contributing to the county as a visitor and investment destination and source of spatial 'distinctiveness'
Some established sectoral strengths and capabilities	Partly. Generally, the county is characterised more by sectoral diversity than by key concentrations. But there are some localised concentrations, and distinctive assets in some smaller sector groups (e.g., land-based industry and the food sector, and life sciences)
Substantial university offer, supported by recent investment	Partly – some distinct strengths (e.g. bioscience at Kent, engineering at Greenwich), with prospects for future development. Strong investment in recent years (e.g EDGE, KMMS), despite current funding challenges.

Issues: Weaknesses

Weakness	Is this weakness specific and distinctive to Kent and Medway?
Moderate productivity gap	No. Most of the UK has 'below average' productivity, due to the skewing effect of London, and Kent's performance in recent years has not been much different from the rest of the UK. But it is still weaker than neighbouring counties in the South East and there is scope to catch up.
Relatively weak workforce skills	Yes. The 'deficit' in the proportion of the workforce qualified to NVQ4+ is long-standing and persistent: although the qualifications trajectory is in the right direction, the difference between Kent & Medway (<i>as a whole</i>) remains significant, and is especially pronounced in North and coastal Kent).
Weak performance on most measures of innovation	Partly. To some extent driven by the absence of larger firms; Kent performs worse than other parts of the GSE (and much of the UK) in R&D spend, Innovate UK investment, etc.
Relatively high costs	Partly. Reflects Kent's South East location, and similar issues apply elsewhere – but housing affordability ratios are high and rising (esp. in West Kent), and relatively high living costs relative to workplace wages can impact on staff recruitment and retention (e.g., in sectors such as Health)
High and localised inequalities and concentrations of disadvantage	Yes. The spatial pattern is quite distinctive, both across the county as a whole (economic indicators in Thanet (for example) tend to mirror those of coastal towns in the North, rather than the GSE), and at local level. Relationships between employment, skills, health and wider wellbeing outcomes are likely to be important.
Industrial transition legacies	Partly. Spatial patterns of inequality are partly determined by long-term patterns of deindustrialisation, which have been persistent over time. This is a UK-wide issue, although Kent (esp. North and East Kent) are relatively more impacted than the wider South East.
Market change impacting on viability and vitality of town centres	No. This is a structural issue affecting towns and cities everywhere, although the impacts are highly distinctive at individual town level (e.g., linked with the physical configuration of the town)
Relative peripherality	Partly. Objectively, Kent isn't peripheral. But perceptions can be important (linked with some of the issues above), even as measures to improve connectivity etc. come forward

Issues: Opportunities

Opportunity	Is this opportunity specific and distinctive to Kent and Medway?
Opportunities for growth associated with technology development and adoption	No. Largely shared across the UK as firms adapt to new technology and respond to regulatory and market pressures to decarbonise and increase efficiency. The challenge is to enable Kent's SMEs to respond effectively and take advantage of and supplement where necessary national incentive measures
Green economy opportunities	Yes. Decarbonisation is universal – but there are distinctive opportunities associated with Kent's large construction industry and with some of the county's energy generation potential.
Some distinctive innovation assets with prospects for future development	Yes. These include the concentration of life science activity at Discovery Park, NIAB-EMR at East Malling, some of University of Kent's data science assets. These are relatively small in the context of the county's economy as a whole, but have prospects for growth and wider policy traction.
Population growth driving workforce growth and demand	Yes. Kent & Medway's working age population is growing much faster than the UK average. This creates demand for local goods and services, including those of a strategic nature that concentrate in areas of high population (e.g. specialist medicine)
Transformational investments associated with nationally-significant regeneration	Yes. The continuing development of Ebbsfleet Valley and major investments such as London Resort are of bigger-than-local significance; and within the county, developments such as Otterpool Park also present specific growth opportunities.
Locally-specific regeneration opportunities	Yes, at local level – e.g. town centre investments which may be locally transformational (although diverse and locally specific, given the county's polycentricity).
Potential to retain and develop talent building on the university base	Partly. Graduate retention is a challenge and objective in lots of places (and ought to be a consequence of increased demand). But there are opportunities through general economic and population growth, perhaps linked with increasing productivity and adoption among SMEs.
Opportunities arising from increased flexible working	Partly. The benefits from hybrid/ home working apply everywhere, although there may be some specific opportunities for Kent, given proximity to London and the opportunity to work on a more flexible basis.
Improved collaboration and partnership working	Partly. This might include measures linked to a 'County Deal'. But there is scope to work collaboratively more broadly, building on the experience of institutions during the pandemic and recent experience in relation to employment and skills activity

Issues: Threats

Threat	Is this threat specific and distinctive to Kent and Medway?
Infrastructure pressures	Yes, through the combination of existing population distribution patterns, housing and population growth and nationally-important strategic infrastructure (e.g., linked with the Channel ports). This impacts on perceptions of accessibility and resilience as well as constraints on connectivity
Economic impact of environmental pressures and climate change	Partly, although flood risk issues are especially significant across the county and impact on existing employment locations as well as new development.
Changing export markets and supply chain pressures	Partly. In general, trade-related risks apply everywhere (and perhaps less to Kent than to some other parts of the country, given the county's mostly service-oriented economy). But port-related challenges are locally significant and contribute to the infrastructure resilience issues highlighted above.
Government prioritisation and consideration of local need	Partly. From a 'regional policy' perspective, Kent and Medway is not a Government 'priority', and it is not likely to be. This presents some challenges, given that some of the issues that the county has are distinct in relation to the rest of the South East, and have the potential to be overlooked in the context of national rebalancing. This possibly means that i) Government investment should probably not be central to the Economic Strategy; and ii) 'making the case' for investment probably needs to be clearly focused.
Loss of competitiveness in London and the Greater South East	Partly. This is relevant to the whole of the GSE (and the UK), but given London's importance as a commuter destination and service market, London's economic health is important to Kent. While there are opportunities for Kent in terms of the <i>flexibility</i> of London-based jobs (e.g., home working etc.), any net loss of jobs in London would likely have a negative impact on the county.
Risk that existing inequalities could be exacerbated	No. This is a generic risk, although linked with the Government funding risk above.
Changing working practices	Partly. Highlighted previously as an opportunity, but also a threat in the potential dispersal of activities currently concentrated in Kent and the challenges associated with developing and integrating employees.

Issues: Bringing it together

- Overall, **Kent and Medway has a diverse and dynamic economy**, which has been successful in recent years in increasing employment, growing its business stock and attracting investment
- Recent and forecast population growth (including *working age* population growth) is substantially higher than the UK average, and is transformational in parts of the county. Linked with this, Kent's 'share' of the UK population is rising fairly rapidly. It's a place where people want to live, and it enjoys a substantial stock of 'quality of life' assets which are important to enhance and protect.
- However, the county is **polycentric and complex**: while the Kent 'brand' is easily recognisable ('garden of England', 'gateway to the UK', etc.), in *economic geography* terms it is quite complicated: there is scope for rural, urban, suburban and coastal narratives, but there are strong connections across all of them. Local distinctiveness and diversity is likely to be important to the strategy but so are the complex links across places and industries within a dense geography that is both 'peninsular' and integrated into London and the wider South East.
- Across the county, there is **some underperformance on conventional measures of innovation, significant underperformance in workforce skills** (although, reflecting the county's diversity, not *everywhere*), and, partly reflecting this. **average performance on productivity**.
- There are important opportunities for innovation and growth linked with (for example) Kent's life science and agritech capabilities. But productivity growth won't just come from the 'leading edge' – the ability of the county's SMEs to adapt to new markets, changing technology and the decarbonisation imperative will be important across sectors and places.
- Making best use of the county's workforce will be critical in supporting that. Local inequalities are quite high, there is scope for raising aspirations and the supply of and demand for an increasingly skilled workforce at all levels.



Towards a framework: Potential Objectives and Ambitions

Towards a framework...

Three objectives: By 2030, we want our economy to be more	Productive Sustainable Inclusive	Narrative principles
	Enable innovative, productive and creative businesses	In drafting the StrategyWe start from an optimistic and
To 2030: Five ambitions to	Widen opportunities and unlock talent	 ambitious perspective: building on assets and capabilities, rather than mitigating deficits We recognise that 2030 isn't far away –
	Secure resilient infrastructure for planned, sustainable growth	ambitions are longer-term, but action in the next few years will set the course for the future
	Place economic opportunity at the centre of community renewal and prosperity	 We link to wider policy, in relation to the wider benefits highlighted opposite We recognise diversity, but the normative is county wide
	Create diverse, distinctive and vibrant places	 narrative is county-wide We're not locked into specific funding streams (unlike, for example, the former Strategic Economic Plans). That means
	Fconomic and wider environmental health and wellbeing	the Strategy is at relatively high level

Leading to...

Economic and wider environmental, health and wellbeing outcomes



- Overall statements of 'what we want our economy to be (more) like over the next few years. These are likely to be uncontentious, and could apply anywhere (i.e., they aren't distinctively 'Kentish', although the way in which they are might be). But they set out the parameters for the Ambitions that follow so *all* the actions that are taken in support of the Strategy should support an economy which is more...
 - Productive: Overall, productivity is the main driver of economic growth. Increased productivity (more output per hour or per job) drives salary growth and tax take and it is especially important in the context of weak productivity growth in the UK as a whole. Formal measures of productivity are driven by the sectoral balance and activities taking place within sectors but more broadly, local productivity is influenced by skills, infrastructure, housing markets and so on.
 - Sustainable: Across the Strategy, the climate emergency and achieving net zero is a central contextual factor. This impacts all aspects of the 'economy' (i.e., it relates to the promotion of those business activities at the leading edge of low carbon innovation, as well as adaption across the business base, but it also relates to all other factors in the economic system (energy systems, housing, transport, skills and so on. So it impacts across the whole Strategy and the subsequent Ambitions.
 - Inclusive: Inequalities in Kent are relatively sharp and impact on most other wellbeing outcomes. But while higher productivity and higher investment should drive higher pay in aggregate, it won't automatically benefit everyone and all technological advances have transitional downsides which need to be mitigated.

Ambitions (i)

To 2030, we aim to...

Enable innovative, productive and creative businesses



Leading to...

Economic and wider environmental, health and wellbeing outcomes

Why?

- Jobs and GVA growth are ultimately driven by existing firms expanding, new firms starting, or through inward investment.
- Kent and Medway has a generally strong and diverse business base, which has grown in recent years. University-industry links have strengthened (c.f., EDGE at Canterbury Christ Church) and there are emerging concentrations of innovative/ high-value activity.
- While Kent's productivity challenges are well cited, there are opportunities for productivity growth across the board. Direct local public intervention might only make a marginal difference but stronger links with the 'knowledge base and incremental change can build over time.

What?

- Understanding and developing the county's core innovation assets and building connections to the wider business base.
- Supporting expansion and 'scaling up', especially through addressing barriers to growth (e.g., in the supply of commercial property, especially where current constraints have negative environmental impacts; or in access to finance and wider support
- Supporting resilience (technology adoption, management capacity, etc.
- Recognising and optimizing the role of the public sector, where it is a key purchaser of goods and services (and where it has a dominant market role, e.g., in respect of Health and social care)

Ambitions (ii)

To 2030, we aim to...

Widen opportunities and unlocking talent

Three objectives: By Productive Sustainable Inclusive 2030, we want our economy to be more. Enable innovative, productive and creative businesses Widen opportunities and unlock talent To 2030: Five Secure resilient infrastructure for planned, ambitions to ... sustainable growth Place economic opportunity at the centre of community renewal and prosperity Create diverse, distinctive and vibrant places

Leading to ..

Economic and wider environmental, health and wellbeing outcomes

Why?

- Kent and Medway's workforce skills profile is moving in the right direction – but there is still a deficit against the UK average, and this is persistent over time. This impacts on the ability of residents to command higher rates of pay and better progression prospects, and is a barrier to business growth (although supply and demand are not independent).
- There is a strong policy and strategy basis for action, linked with the Employment Task Force, recent consolidation of the FE sector, new initiatives (such as the LSIP) and the traction provided by the Skills White Paper.

What?

- Delivering the actions within the Workforce Skills Evidence Base Action Plan as that develops
- Continuing to build stronger relationships between the FE and HE sectors and employers (building on and broadening out from the LSIP process)
- Coordinating funding (for example through the Adult Education Budget, where this may be amenable to devolution, although potentially leading to wider opportunities.

Ambitions (iii)

To 2030, we aim to...

Secure resilient infrastructure for planned, sustainable growth

What?

Why?

- Kent and Medway has some unique infrastructure resilience challenges, given its 'gateway' function, rapid growth and development and complex existing travel patterns.
- At the same time, infrastructure constraints (in terms of environmental infrastructure and community infrastructure) act as a barrier to bringing forward planned growth.
- Over time, infrastructure demands will continue to evolve, linked with a increasing shift towards sustainable transport and demand for increased digital capacity.

r planned, To 2030: Five ambitions to...

Leading to... Economic and wider environmental, health and wellbeing

Sustainable

Enable innovative, productive and creative businesses

Widen opportunities and unlock talent

Secure resilient infrastructure for planned,

sustainable growth

Place economic opportunity at the centre of community renewal and prosperity Create diverse, distinctive and vibrant places

Inclusive

• Taking forward the Infrastructure Proposition (securing investment in advance of development, and developing the business case and securing a funding route for this)

Three objectives: By

2030, we want our economy to be more Productive

• Securing investment in the county's primary infrastructure priorities [NB – the Economic Strategy shouldn't aim to duplicate existing/ planned strategy. But it could provide the hooks to support it, and act as a basis for articulating the wider economic benefits of key investment priorities]

Ambitions (iv)

To 2030, we aim to...

Place economic opportunity at the centre of community renewal and prosperity

Productive Sustainable Inclusive 2030, we want our economy to be more ... Enable innovative, productive and creative businesses Widen opportunities and unlock talent To 2030: Five Secure resilient infrastructure for planned, ambitions to ... sustainable growth Place economic opportunity at the centre of community renewal and prosperity Create diverse, distinctive and vibrant places

Leading to ...

Three objectives: By

Economic and wider environmental, health and wellbeing outcomes

Why?

- Recent economic strategy has tended not to emphasise community economic development, or the interface with wider community renewal issues (other than in the context of skills), partly because this has not been central to the Government's funding approach. However, the Levelling Up White Paper provides some change in direction.
- Spatial inequalities are relatively sharp in Kent and Medway. These impose public costs and impact wider wellbeing outcomes – and there is a key role for public policy in mitigating them and supporting wider economic participation and inclusion

What?

- Community economic development activity (through supply of support services, business space, etc.)
- Securing investment in wider regeneration
- Supporting community-focused intervention through the Shared Prosperity Fund
- From a longer-term strategic perspective, recognising the inter-relationship between employment, pay and wider aspects of prosperity and wellbeing (in terms of health and housing outcomes and so on) and developing a stronger framework across public service and other partners to better coordinate action.

Ambitions (v)

To 2030, we aim to...

Create diverse, distinctive and vibrant places



Leading to ...

... Economic and wider environmental, health and wellbeing outcomes

Why?

- Kent and Medway's town and city centres have been challenged recently by structural shifts in the retail sector and by the experience of the pandemic. However, they are central to local identity and pride and as commercial, cultural and public service centres and economic opportunity – and are important locations for housing growth.
- More broadly, Kent has a complex typology of urban, rural and semi-rural communities, which are strongly interconnected. We want to see sustainable growth across the county.

What?

- Coordinated use of public sector assets to support town centre regeneration
- Coordinated approaches to investment (potentially linked with, but going beyond specific Government funding streams).
- Likely to be geared around distinctive strategies for different places, with District leadership.



Next steps: Implementation

- The Strategy itself is a partnership document, 'owned' by the Kent Leaders and with a time horizon out to 2030. This means that:
 - There are likely to be several routes to delivery, via the local authorities individually, via the private sector and through collective action
 - There will need to be flexibility as Government funding sources and priorities change over time, within the context of the 'ambitions' we have set out
 - The Strategy *could* form the basis for a 'County Deal'. But it shouldn't be limited to this (and discussions about a County Deal will take longer to work through).
- KCC's role will be two-fold:
 - First, in the direct delivery of specific action areas within the Strategy (alone or in partnership). Some of these are highlighted on the preceding slides.
 - Second, in providing coordination and programme management services at county-wide level (building on the role that KCC already plays in (for example) coordinating Kent and Medway Economic Partnership)
 - Following the recent round of consultation, the next step is for Kent and Medway Leaders to consider and endorse the overall approach and to prepare the Strategy document.

Questions for discussion

- Do you agree with the overall SWOT assessment (in headline terms)? Is anything missing or over/ underemphasised?
- What are your views on the overall suggested framework:
 - > Do the high-level objectives make sense? What should be added, if anything?
 - Do the five 'Ambitions' capture the breadth of the agenda that the Economic Strategy should address? What else would you add?
 - Do you agree that the Strategy should go beyond narrowly-defined 'economic development' actions and is this achieved through the framework?
- How can we best ensure alignment with existing/ emerging strategy work in other fields of activity?
- What are your initial thoughts on priority areas for action?



Contact

For more information:

Ross Gill Associate Director SQW t. 07837 872705 e. rgill@sqw.co.uk